DUBAIHILLS ESTATE

GREN SQUARE

FLOOR PLANS

PARK RIDGE BY

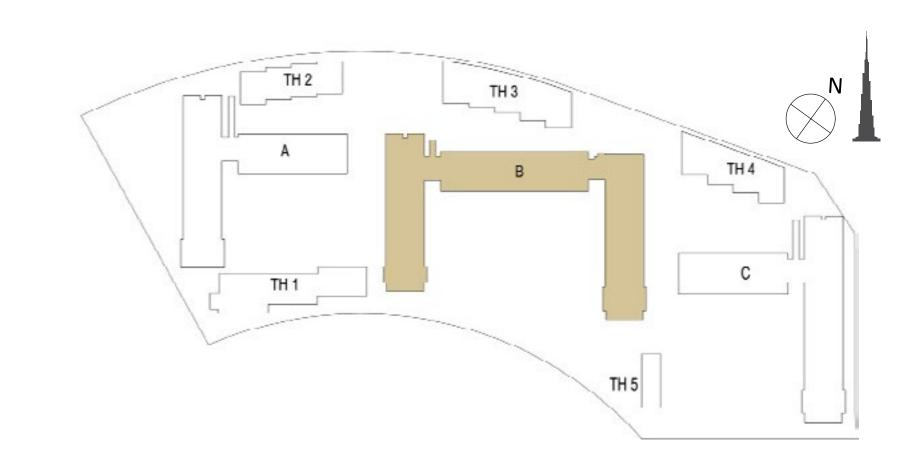
EMAAR




PARK RIDGE TOWER B

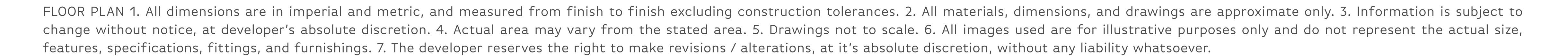
1 BEDROOM APARTMENT 1A&B - TOWER B

| 15/51 | UNIT NO | UNIT AREA | | BALCONY AREA | | TOTAL AREA | |
|--------|---------|-----------|--------|--------------|--------|------------|------|
| LEVEL | ONIT NO | SQM | SQFT. | SQM. | SQFT. | SQM. | SQF |
| | G07 | 56.54 | 608.59 | 25.01 | 269.21 | 81.55 | 877. |
| | G08 | 56.88 | 612.25 | 26.15 | 281.48 | 83.03 | 893. |
| | G09 | 56.10 | 603.86 | 24.94 | 268.45 | 81.04 | 872. |
| | G10 | 56.41 | 607.19 | 24.15 | 259.95 | 80.56 | 867. |
| GROUND | G11 | 56.41 | 607.19 | 24.94 | 268.45 | 81.35 | 875. |
| | G12 | 56.41 | 607.19 | 25.22 | 271.47 | 81.63 | 878. |
| | G13 | 56.41 | 607.19 | 24.75 | 266.41 | 81.16 | 873. |
| | G14 | 56.41 | 607.19 | 24.61 | 264.90 | 81.02 | 872. |
| | G18 | 56.43 | 607.41 | 24.54 | 264.15 | 80.97 | 871. |





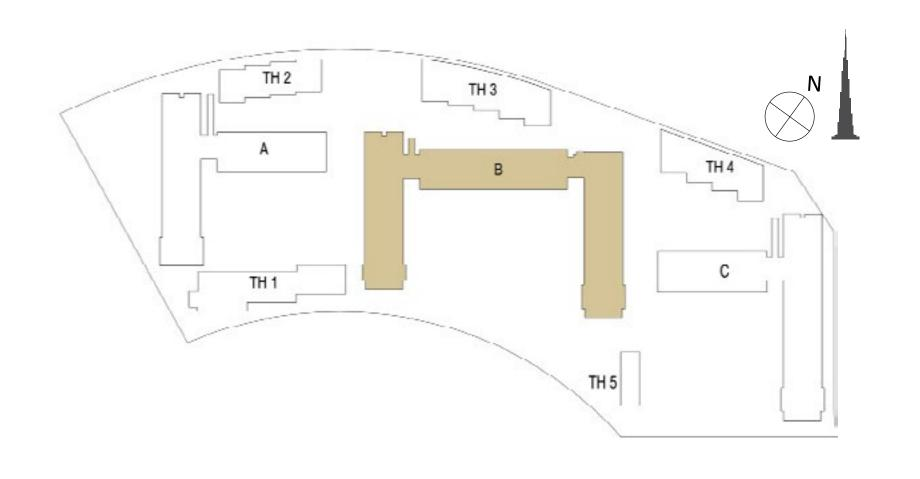






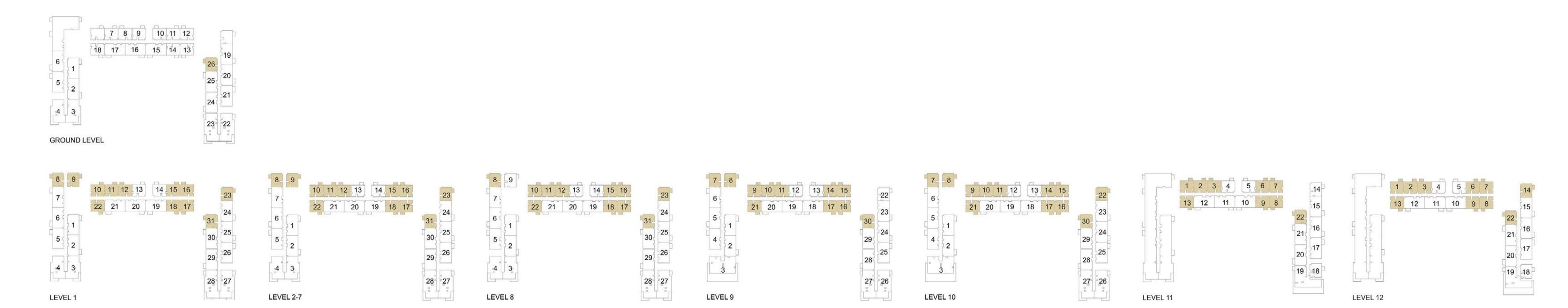
PARK RIDGE TOWER B

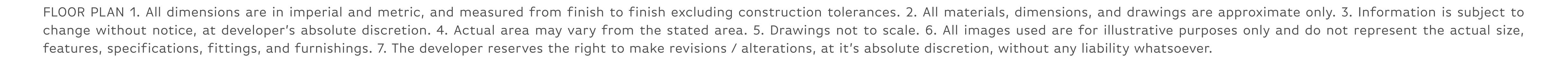
1 BEDROOM APARTMENT 1C - TOWER B



| LEVEL | LINIT NO | UNIT | AREA | BALCON | NY AREA | TOTAL | LAREA |
|-------------|----------|-------|--------|--------|---------|-------|--------|
| LEVEL | UNIT NO | SQM | SQFT. | SQM. | SQFT. | SQM. | SQFT. |
| | | | TOW | ER B | | | |
| GROUND | G26 | 56.31 | 606.12 | 25.40 | 273.40 | 81.71 | 879.52 |
| | 108 | 56.06 | 603.42 | 3.99 | 42.95 | 60.05 | 646.37 |
| Ī | 109 | 56.63 | 609.56 | 3.99 | 42.95 | 60.62 | 652.51 |
| | 110 | 56.16 | 604.50 | 3.99 | 42.95 | 60.15 | 647.45 |
| | 111 | 56.55 | 608.70 | 3.99 | 42.95 | 60.54 | 651.65 |
| Ī | 112 | 56.88 | 612.25 | 3.99 | 42.95 | 60.87 | 655.20 |
| 15/51 01 | 115 | 56.41 | 607.19 | 3.99 | 42.95 | 60.40 | 650.14 |
| LEVEL 01 | 116 | 56.41 | 607.19 | 3.99 | 42.95 | 60.40 | 650.14 |
| Ī | 117 | 56.41 | 607.19 | 3.99 | 42.95 | 60.40 | 650.14 |
| | 118 | 56.41 | 607.19 | 3.99 | 42.95 | 60.40 | 650.14 |
| | 122 | 56.43 | 607.41 | 3.99 | 42.95 | 60.42 | 650.36 |
| Ī | 123 | 56.31 | 606.12 | 3.99 | 42.95 | 60.30 | 649.07 |
| Ì | 131 | 56.31 | 606.12 | 3.99 | 42.95 | 60.30 | 649.07 |
| | 208 | 56.06 | 603.42 | 3.99 | 42.95 | 60.05 | 646.37 |
| - | 209 | 56.63 | 609.56 | 3.99 | 42.95 | 60.62 | 652.51 |
| | 210 | 56.16 | 604.50 | 3.99 | 42.95 | 60.15 | 647.45 |
| Ì | 211 | 56.55 | 608.70 | 3.99 | 42.95 | 60.54 | 651.65 |
| | 212 | 56.88 | 612.25 | 3.99 | 42.95 | 60.87 | 655.20 |
| . = | 215 | 56.41 | 607.19 | 3.99 | 42.95 | 60.40 | 650.14 |
| LEVEL 02-07 | 216 | 56.41 | 607.19 | 3.99 | 42.95 | 60.40 | 650.14 |
| | 217 | 56.41 | 607.19 | 3.99 | 42.95 | 60.40 | 650.14 |
| | 218 | 56.41 | 607.19 | 3.99 | 42.95 | 60.40 | 650.14 |
| | 222 | 56.43 | 607.41 | 3.99 | 42.95 | 60.42 | 650.36 |
| | 223 | 56.31 | 606.12 | 3.99 | 42.95 | 60.30 | 649.07 |
| | 231 | 56.31 | 606.12 | 3.99 | 42.95 | 60.30 | 649.07 |
| | 808 | 56.06 | 603.42 | 3.99 | 42.95 | 60.05 | 646.37 |
| | 810 | 56.16 | 604.50 | 3.99 | 42.95 | 60.15 | 647.45 |
| | 811 | 56.55 | 608.70 | 3.99 | 42.95 | 60.54 | 651.65 |
| | 812 | 56.88 | 612.25 | 3.99 | 42.95 | 60.87 | 655.20 |
| | 815 | 56.41 | 607.19 | 3.99 | 42.95 | 60.40 | 650.14 |
| LEVEL 08 | 816 | 56.41 | 607.19 | 3.99 | 42.95 | 60.40 | 650.14 |
| | 817 | 56.41 | 607.19 | 3.99 | 42.95 | 60.40 | 650.14 |
| | 818 | 56.41 | 607.19 | 3.99 | 42.95 | 60.40 | 650.14 |
| | 822 | 56.43 | 607.41 | 3.99 | 42.95 | 60.42 | 650.36 |
| | 823 | 56.31 | 606.12 | 3.99 | 42.95 | 60.30 | 649.07 |
| | 831 | 56.31 | 606.12 | 3.99 | 42.95 | 60.30 | 649.07 |



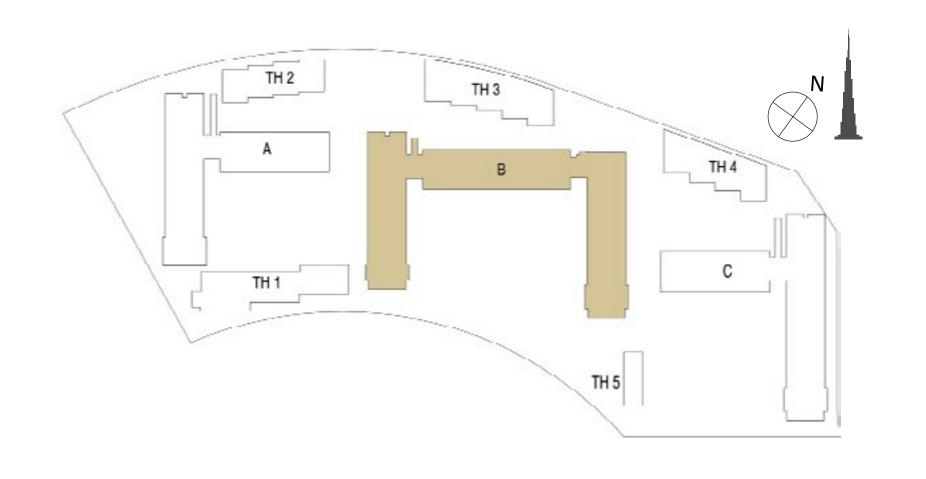






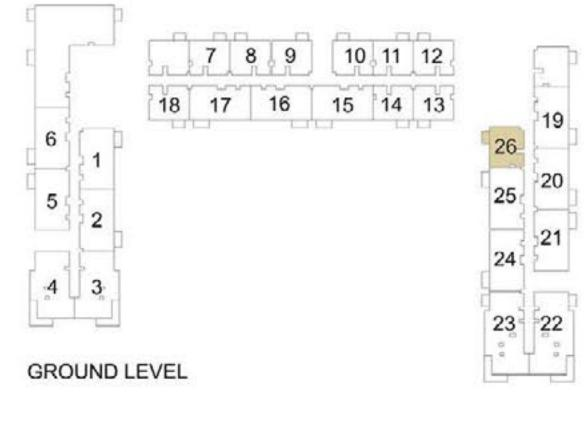
PARK RIDGE TOWER B

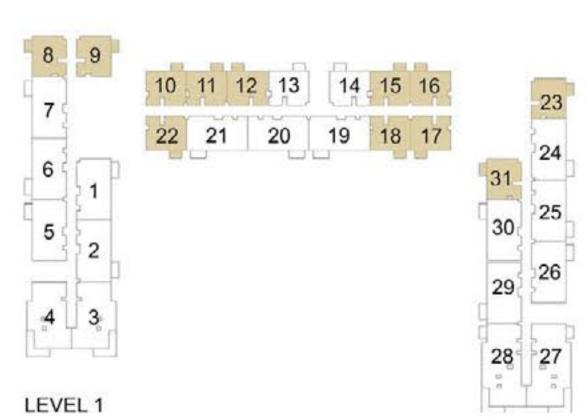
1 BEDROOM APARTMENT 1C - TOWER B

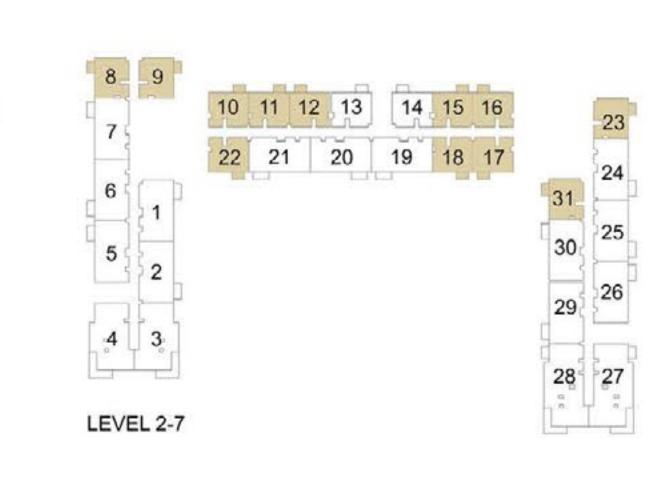


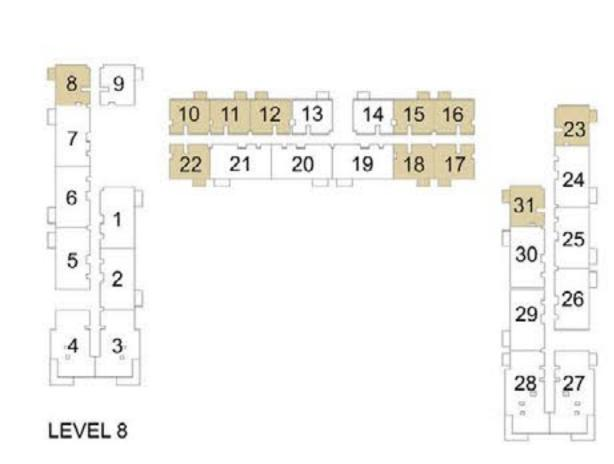
| LEVE! | LIBUT NO | UNIT | AREA | BALCON | IY AREA | TOTAL | AREA |
|-----------|----------|-------|--------|--------|---------|-------|--------|
| LEVEL | UNIT NO | SQM | SQFT. | SQM. | SQFT. | SQM. | SQFT. |
| | 907 | 56.06 | 603.42 | 3.99 | 42.95 | 60.05 | 646.37 |
| | 908 | 56.63 | 609.56 | 3.99 | 42.95 | 60.62 | 652.51 |
| | 909 | 56.16 | 604.50 | 3.99 | 42.95 | 60.15 | 647.45 |
| | 910 | 56.55 | 608.70 | 3.99 | 42.95 | 60.54 | 651.65 |
| | 911 | 56.88 | 612.25 | 3.99 | 42.95 | 60.87 | 655.20 |
| LEVEL 09 | 914 | 56.41 | 607.19 | 3.99 | 42.95 | 60.40 | 650.14 |
| | 915 | 56.41 | 607.19 | 3.99 | 42.95 | 60.40 | 650.14 |
| | 916 | 56.41 | 607.19 | 3.99 | 42.95 | 60.40 | 650.14 |
| | 917 | 56.41 | 607.19 | 3.99 | 42.95 | 60.40 | 650.14 |
| | 921 | 56.43 | 607.41 | 3.99 | 42.95 | 60.42 | 650.36 |
| | 930 | 56.31 | 606.12 | 3.99 | 42.95 | 60.30 | 649.07 |
| | 1007 | 56.06 | 603.42 | 3.99 | 42.95 | 60.05 | 646.37 |
| | 1008 | 56.63 | 609.56 | 3.99 | 42.95 | 60.62 | 652.51 |
| | 1009 | 56.16 | 604.50 | 3.99 | 42.95 | 60.15 | 647.45 |
| | 1010 | 56.55 | 608.70 | 3.99 | 42.95 | 60.54 | 651.65 |
| | 1011 | 56.88 | 612.25 | 3.99 | 42.95 | 60.87 | 655.20 |
| 151/51 40 | 1014 | 56.41 | 607.19 | 3.99 | 42.95 | 60.40 | 650.14 |
| | 1015 | 56.41 | 607.19 | 3.99 | 42.95 | 60.40 | 650.14 |
| | 1016 | 56.41 | 607.19 | 3.99 | 42.95 | 60.40 | 650.14 |
| | 1017 | 56.41 | 607.19 | 3.99 | 42.95 | 60.40 | 650.14 |
| | 1021 | 56.43 | 607.41 | 3.99 | 42.95 | 60.42 | 650.36 |
| | 1022 | 56.31 | 606.12 | 3.99 | 42.95 | 60.30 | 649.07 |
| | 1030 | 56.31 | 606.12 | 3.99 | 42.95 | 60.30 | 649.07 |
| | 1101 | 56.16 | 604.50 | 3.99 | 42.95 | 60.15 | 647.45 |
| | 1102 | 56.55 | 608.70 | 3.99 | 42.95 | 60.54 | 651.65 |
| | 1103 | 56.88 | 612.25 | 3.99 | 42.95 | 60.87 | 655.20 |
| | 1106 | 56.41 | 607.19 | 3.99 | 42.95 | 60.40 | 650.14 |
| LEVEL 11 | 1107 | 56.41 | 607.19 | 3.99 | 42.95 | 60.40 | 650.14 |
| | 1108 | 56.41 | 607.19 | 3.99 | 42.95 | 60.40 | 650.14 |
| | 1109 | 56.41 | 607.19 | 3.99 | 42.95 | 60.40 | 650.14 |
| | 1113 | 56.43 | 607.41 | 3.99 | 42.95 | 60.42 | 650.36 |
| | 1122 | 56.31 | 606.12 | 3.99 | 42.95 | 60.30 | 649.07 |
| | 1201 | 56.16 | 604.50 | 3.99 | 42.95 | 60.15 | 647.45 |
| | 1202 | 56.55 | 608.70 | 3.99 | 42.95 | 60.54 | 651.65 |
| | 1203 | 56.88 | 612.25 | 3.99 | 42.95 | 60.87 | 655.20 |
| | 1206 | 56.41 | 607.19 | 3.99 | 42.95 | 60.40 | 650.14 |
| | 1207 | 56.41 | 607.19 | 3.99 | 42.95 | 60.40 | 650.14 |
| LEVEL 12 | 1208 | 56.41 | 607.19 | 3.99 | 42.95 | 60.40 | 650.14 |
| | 1209 | 56.41 | 607.19 | 3.99 | 42.95 | 60.40 | 650.14 |
| | 1213 | 56.43 | 607.41 | 3.99 | 42.95 | 60.42 | 650.36 |
| | 1214 | 56.31 | 606.12 | 3.99 | 42.95 | 60.30 | 649.07 |
| | 1222 | 56.31 | 606.12 | 3.99 | 42.95 | 60.30 | 649.07 |

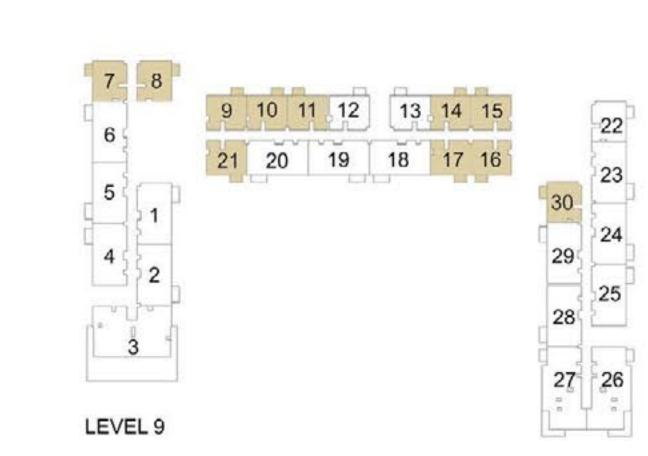


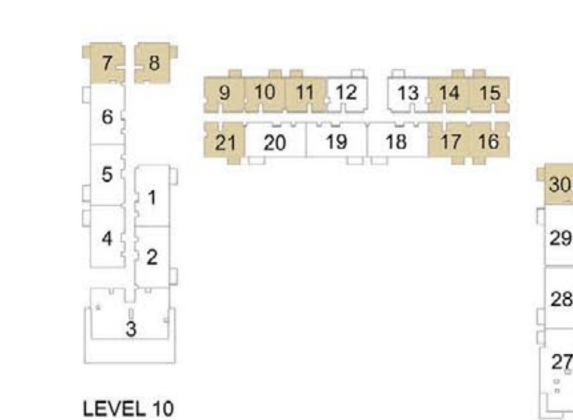


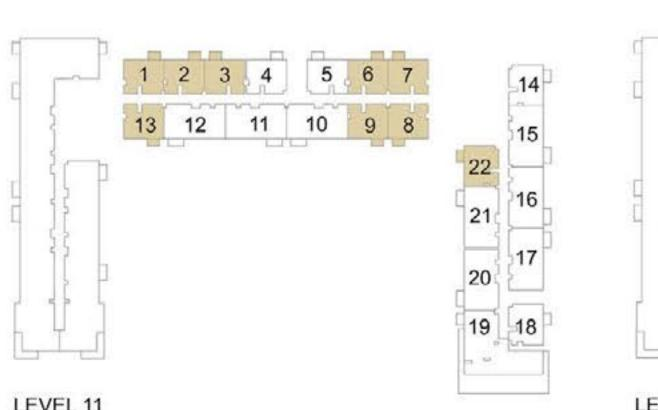


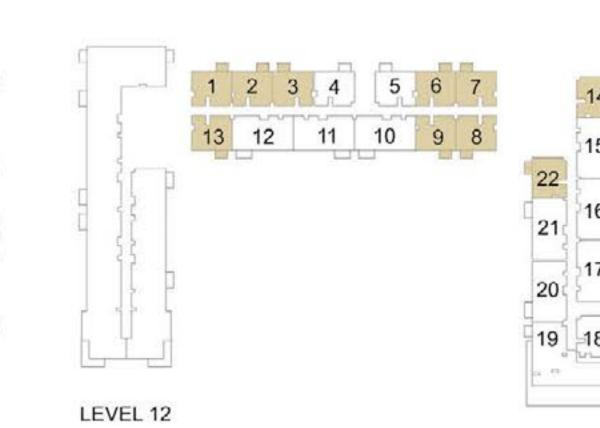


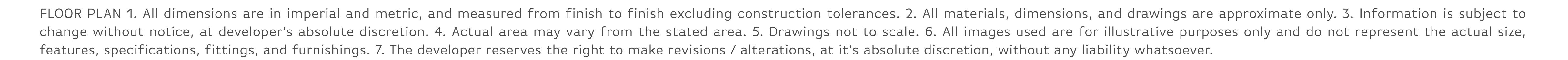








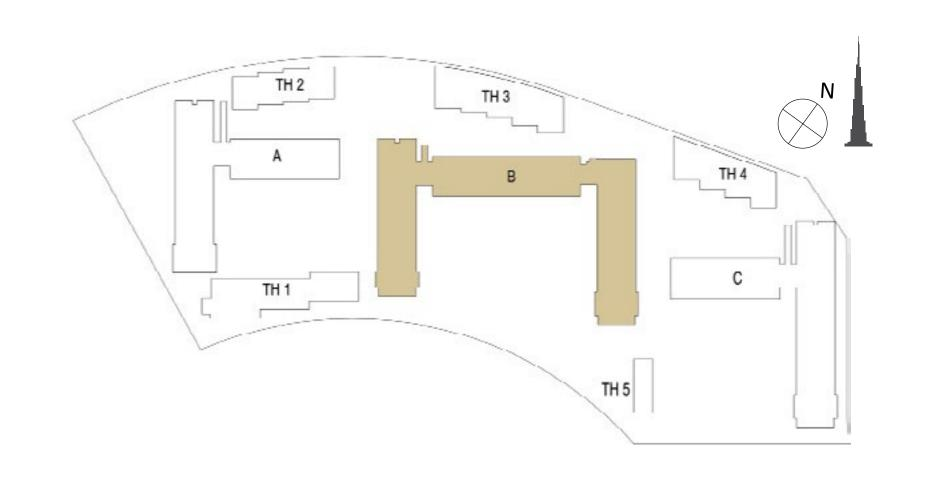






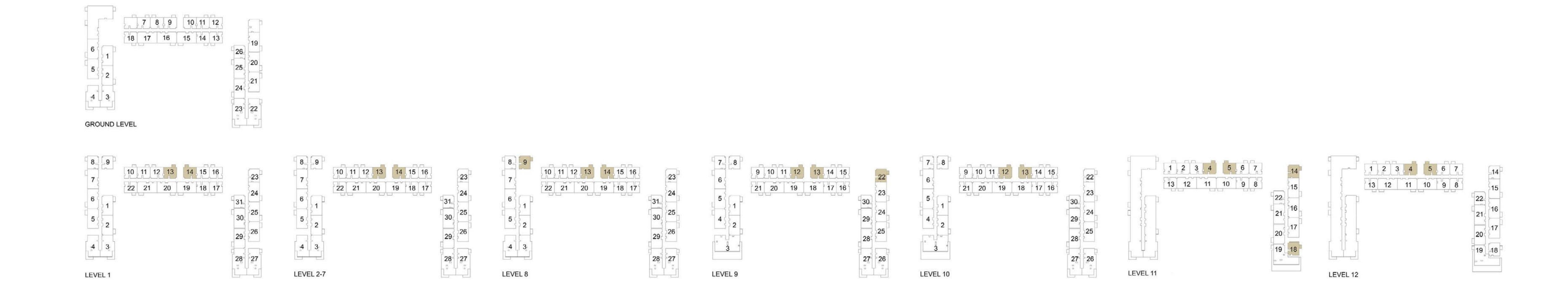
PARK RIDGE TOWER B

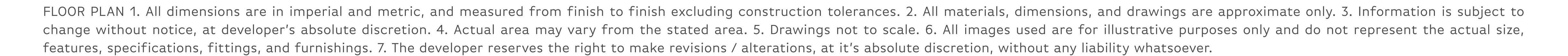
1 BEDROOM APARTMENT 1D - TOWER B



| LEVEL | LINIT NO | UNIT | AREA | BALCON | NY AREA | TOTAL | AREA |
|--------------|----------|-------|--------|--------|---------|-------|--------|
| LEVEL | UNIT NO | SQM | SQFT. | SQM. | SQFT. | SQM. | SQFT. |
| | | | TOW | /ER B | | | |
| LEVEL 01 | 113 | 56.10 | 603.86 | 3.99 | 42.95 | 60.09 | 646.81 |
| LEVEL 01 | 114 | 56.41 | 607.19 | 3.99 | 42.95 | 60.40 | 650.14 |
| EVEL 02-07 | 213 | 56.10 | 603.86 | 3.99 | 42.95 | 60.09 | 646.81 |
| LEVEL UZ-U/F | 214 | 56.41 | 607.19 | 3.99 | 42.95 | 60.40 | 650.14 |
| | 809 | 56.63 | 609.56 | 3.99 | 42.95 | 60.62 | 652.51 |
| LEVEL 08 | 813 | 56.10 | 603.86 | 3.99 | 42.95 | 60.09 | 646.81 |
| | 814 | 56.41 | 607.19 | 3.99 | 42.95 | 60.40 | 650.14 |
| | 912 | 56.10 | 603.86 | 3.99 | 42.95 | 60.09 | 646.81 |
| LEVEL 09 | 913 | 56.41 | 607.19 | 3.99 | 42.95 | 60.40 | 650.14 |
| | 922 | 56.31 | 606.12 | 3.99 | 42.95 | 60.30 | 649.07 |
| LEVEL 10 | 1012 | 56.10 | 603.86 | 3.99 | 42.95 | 60.09 | 646.81 |
| LEVEL 10 | 1013 | 56.41 | 607.19 | 3.99 | 42.95 | 60.40 | 650.14 |
| | 1104 | 56.10 | 603.86 | 3.99 | 42.95 | 60.09 | 646.81 |
| LEVEL 11 | 1105 | 56.41 | 607.19 | 3.99 | 42.95 | 60.40 | 650.14 |
| LEVEL 11 | 1114 | 56.31 | 606.12 | 3.99 | 42.95 | 60.30 | 649.07 |
| | 1118 | 57.04 | 613.97 | 3.82 | 41.12 | 60.86 | 655.09 |
| LEVEL 12 | 1204 | 56.10 | 603.86 | 3.99 | 42.95 | 60.09 | 646.81 |
| LEVEL 12 | 1205 | 56.41 | 607.19 | 3.99 | 42.95 | 60.40 | 650.14 |





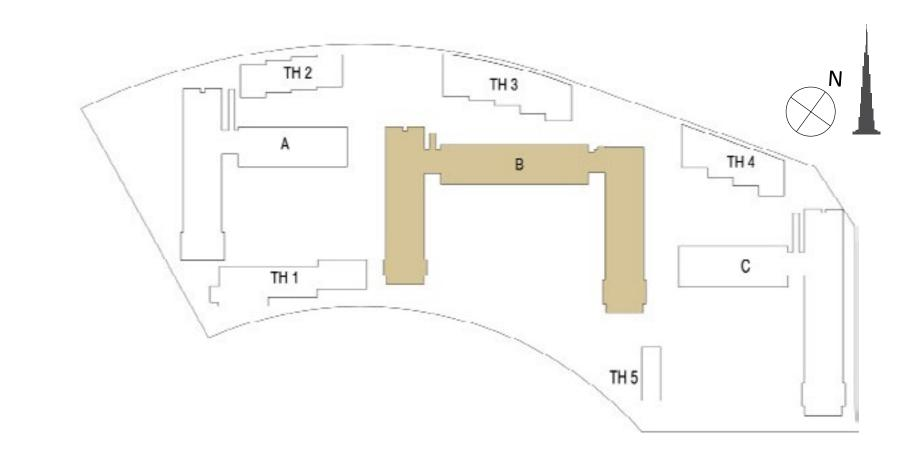




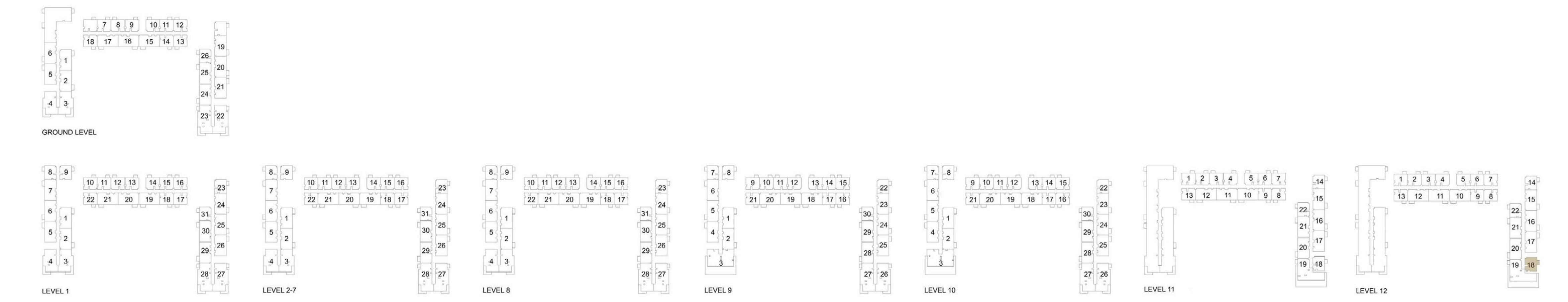
PARK RIDGE TOWER B


1 BEDROOM APARTMENT 1E - TOWER B

| LEVEL | UNITALO | | T AREA BALO | | BALCONY AREA | | TOTAL AREA | |
|----------|---------|-------|-------------|------|--------------|-------|------------|--|
| | UNIT NO | SQM | SQFT. | SQM. | SQFT. | SQM. | SQFT. | |
| | | | TOW | ER B | | | | |
| LEVEL 12 | 1218 | 57.04 | 613.97 | 2.92 | 31.43 | 59.96 | 645.40 | |







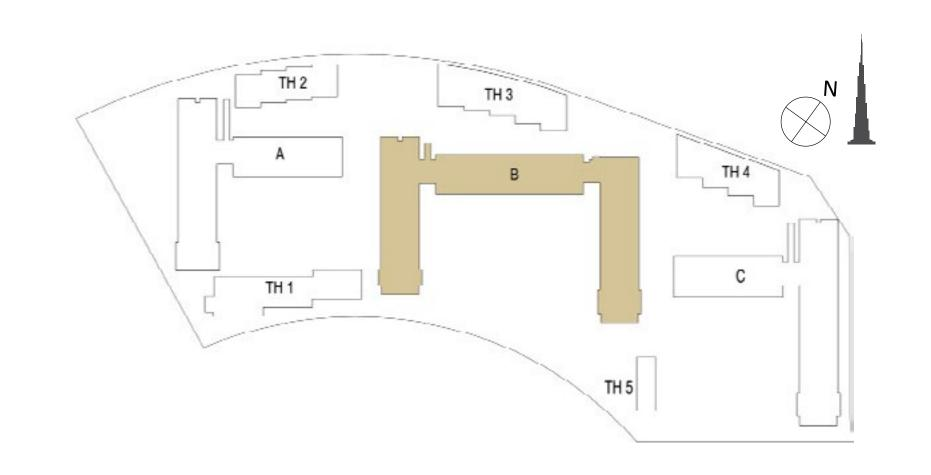


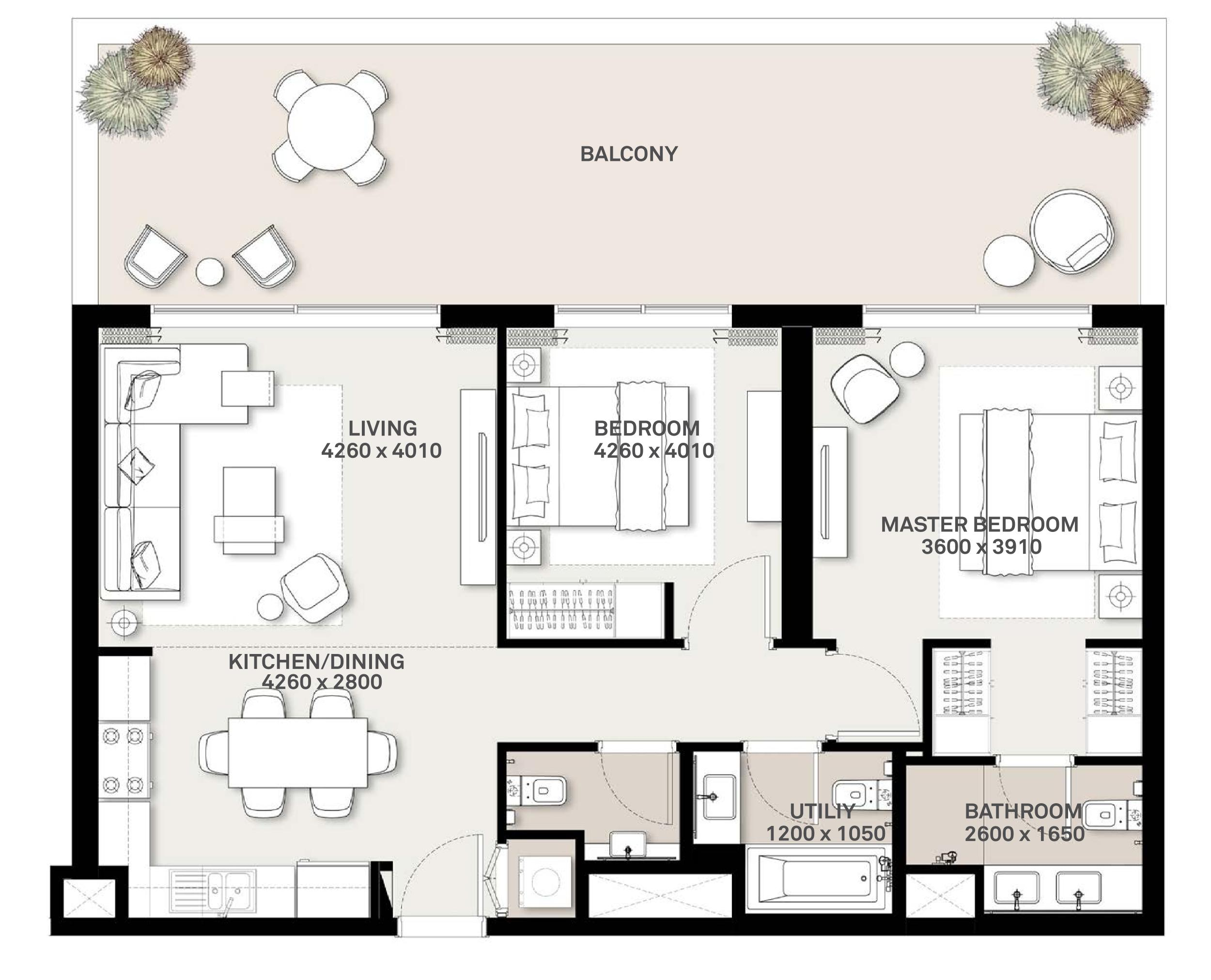


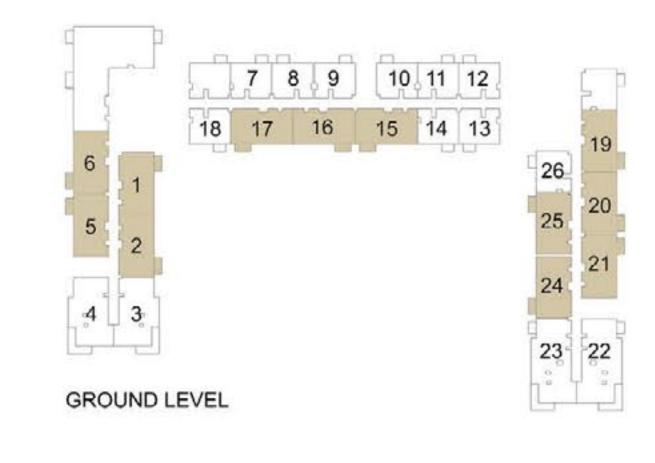
PARK RIDGE TOWER B

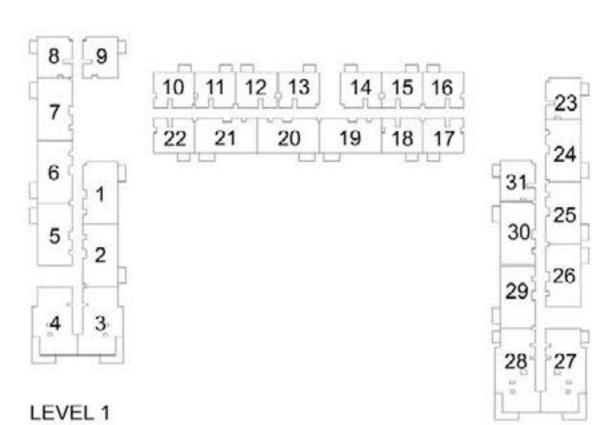
2 BEDROOM APARTMENT 2A - TOWER B

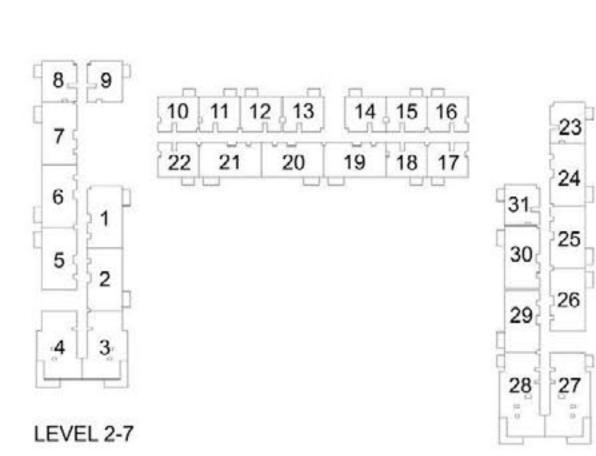
| LEVEL | UNIT NO | UNIT | AREA | BALCON | NY AREA | TOTAL | AREA |
|--------|---------|-------|--------|--------|---------|--------|---------|
| LEVEL | UNIT NO | SQM | SQFT. | SQM. | SQFT. | SQM. | SQFT. |
| | | | TOW | /ER B | | | |
| | G01 | 87.62 | 943.13 | 40.23 | 433.03 | 127.85 | 1376.16 |
| | G02 | 88.13 | 948.62 | 40.99 | 441.21 | 129.12 | 1389.83 |
| | G05 | 87.77 | 944.75 | 39.80 | 428.40 | 127.57 | 1373.15 |
| | G06 | 87.74 | 944.43 | 37.36 | 402.14 | 125.10 | 1346.57 |
| | G15 | 87.44 | 941.20 | 37.06 | 398.91 | 124.50 | 1340.11 |
| GROUND | G16 | 87.32 | 939.90 | 37.44 | 403.00 | 124.76 | 1342.90 |
| | G17 | 87.70 | 943.99 | 37.56 | 404.29 | 125.26 | 1348.28 |
| | G19 | 87.60 | 942.92 | 36.69 | 394.93 | 124.29 | 1337.85 |
| | G20 | 87.35 | 940.23 | 37.07 | 399.02 | 124.42 | 1339.25 |
| | G21 | 88.13 | 948.62 | 37.67 | 405.48 | 125.80 | 1354.10 |
| | G24 | 87.22 | 938.83 | 39.22 | 422.16 | 126.44 | 1360.99 |
| | G25 | 87.54 | 942.27 | 39.22 | 422.16 | 126.76 | 1364.43 |

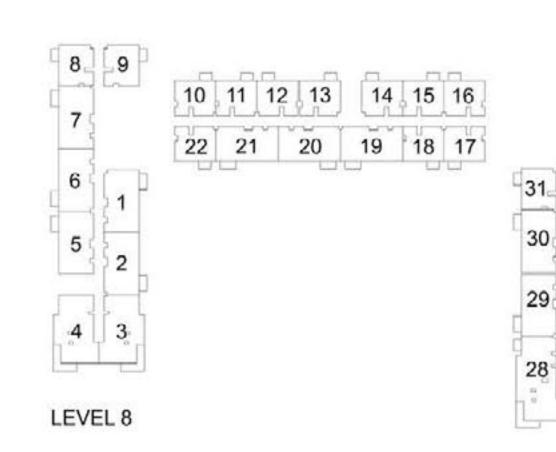


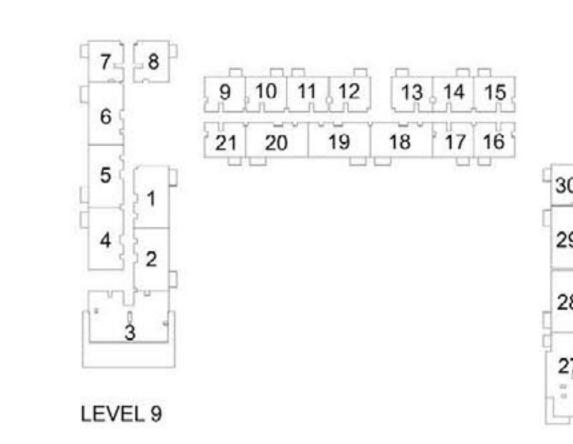


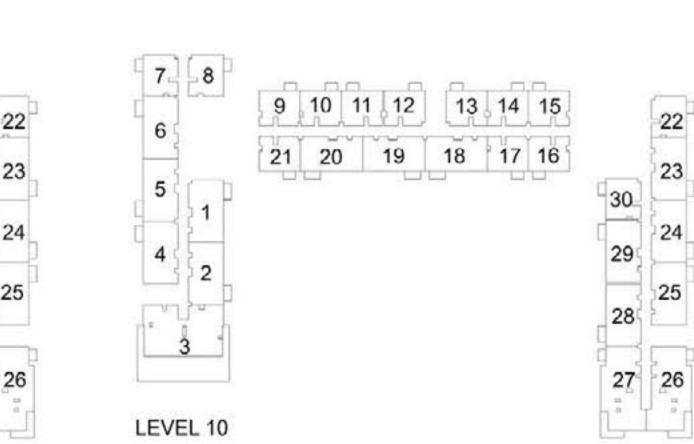


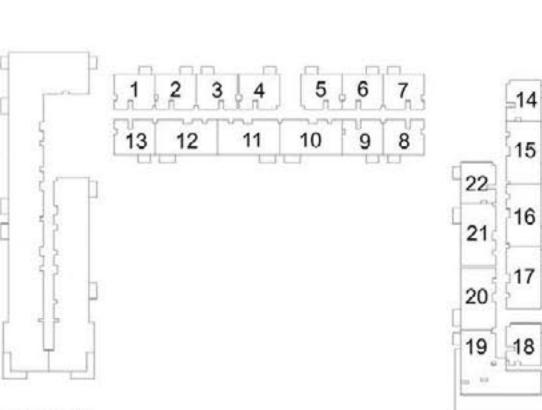


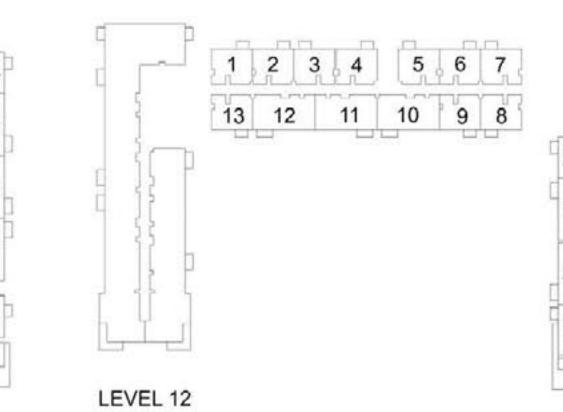


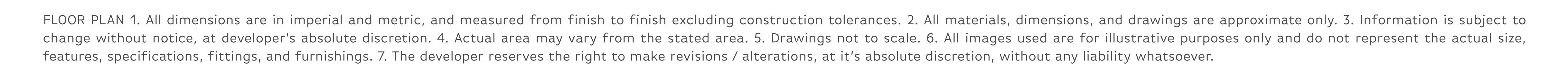










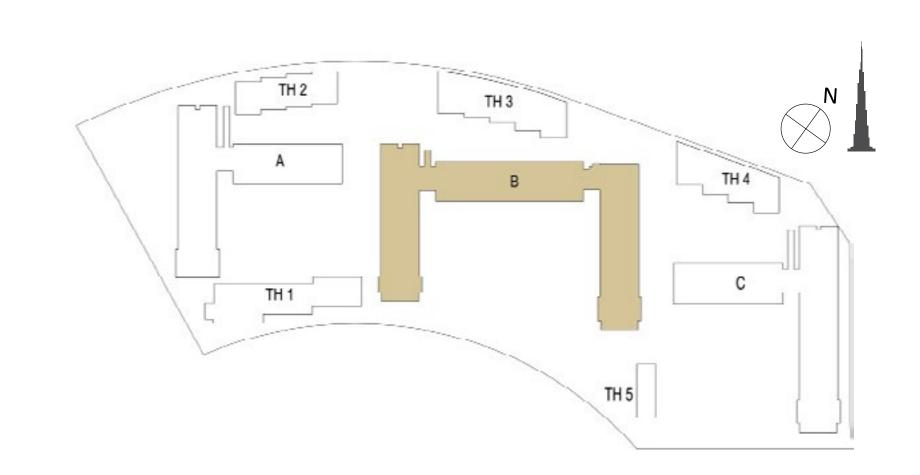


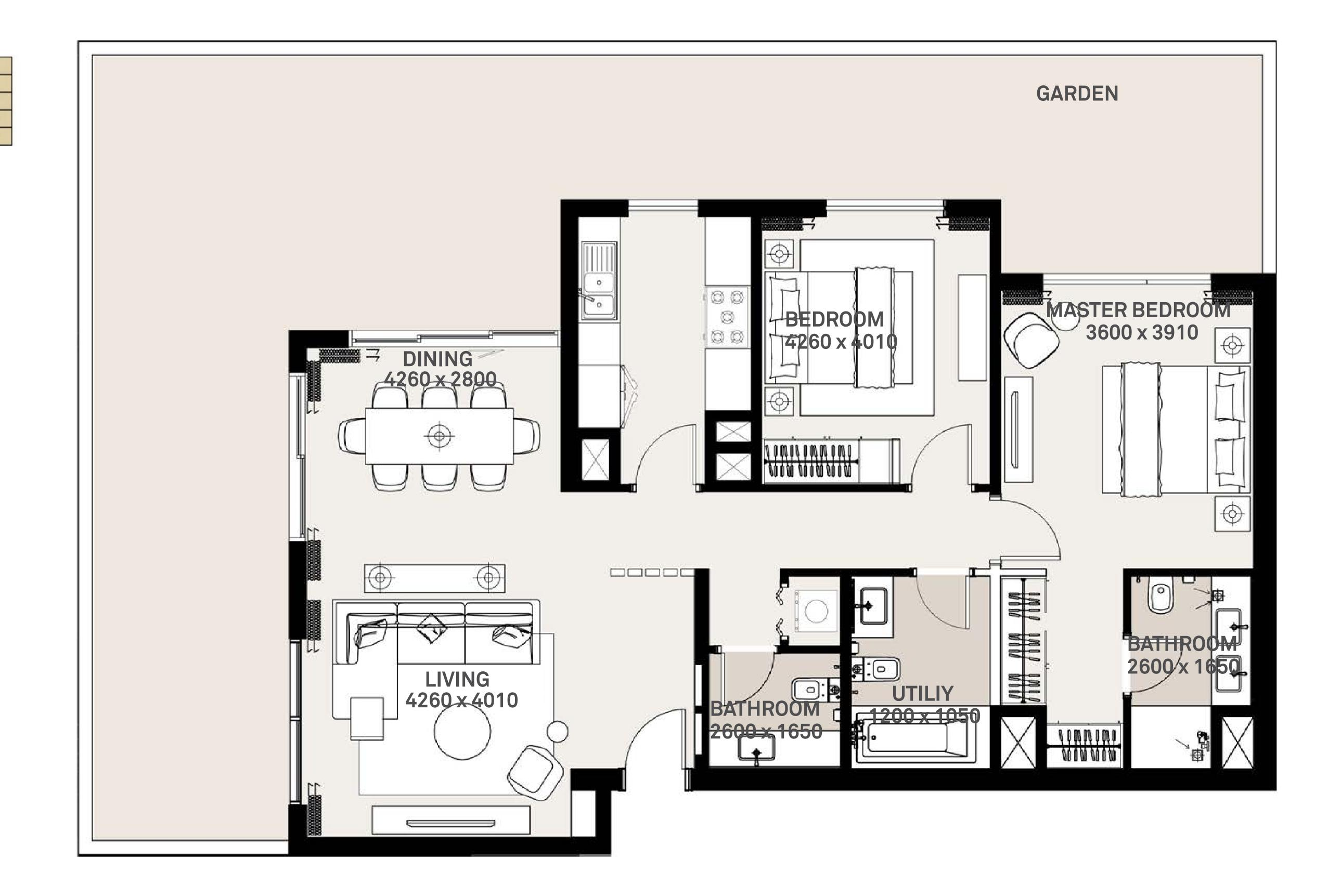


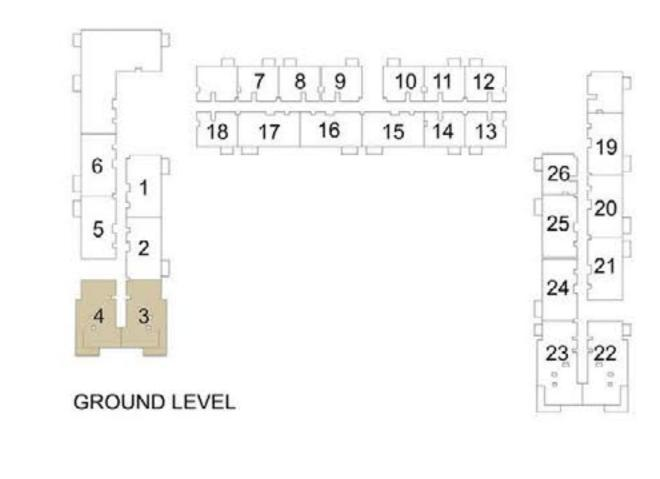
PARK RIDGE TOWER B

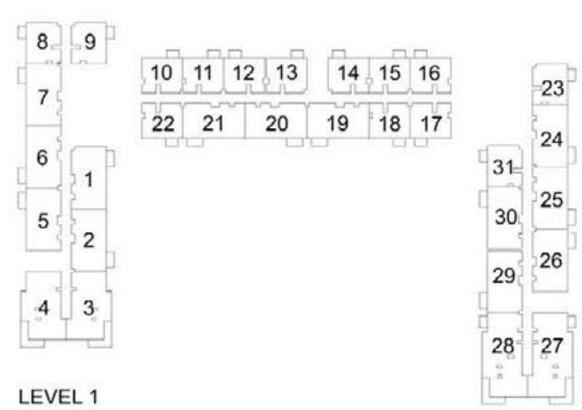
2 BEDROOM APARTMENT 2B - TOWER B

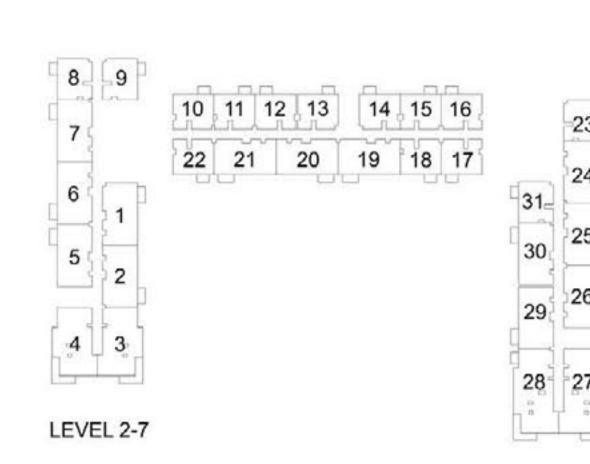
| LEVEL | UNIT NO | UNIT AREA | | BALCONY AREA | | TOTAL AREA | |
|--------|---------|-----------|---------|--------------|--------|------------|---------|
| LEVEL | ONIT NO | SQM | SQFT. | SQM. | SQFT. | SQM. | SQFT. |
| | | | TOW | /ER B | | | |
| GROUND | G03 | 105.93 | 1140.22 | 74.16 | 798.25 | 180.09 | 1938.47 |
| | G04 | 105.19 | 1132.26 | 71.09 | 765.21 | 176.28 | 1897.47 |

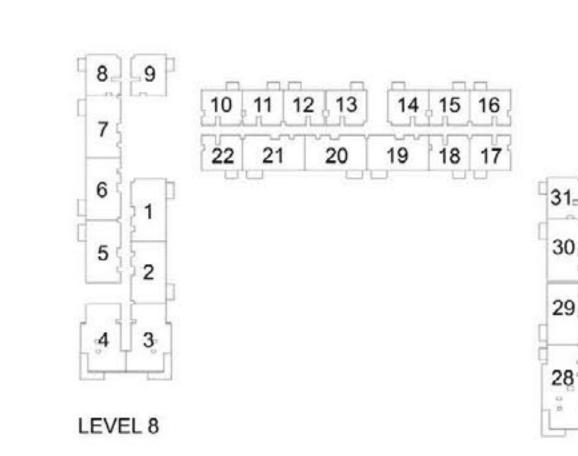


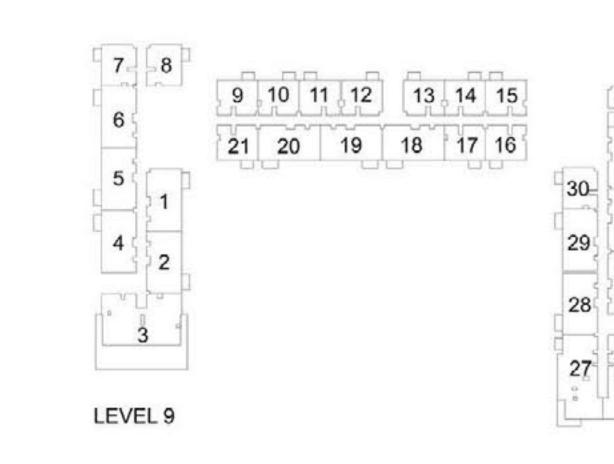


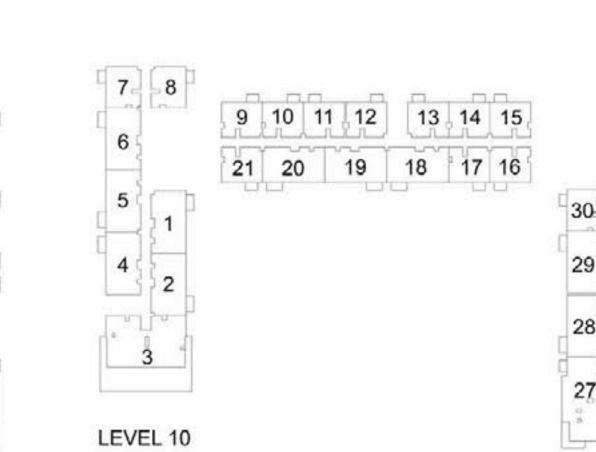


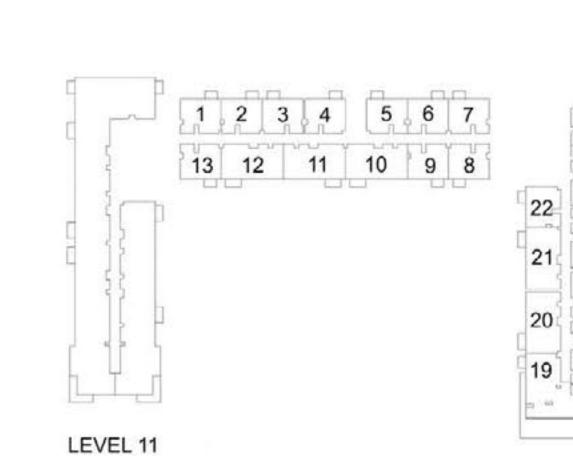


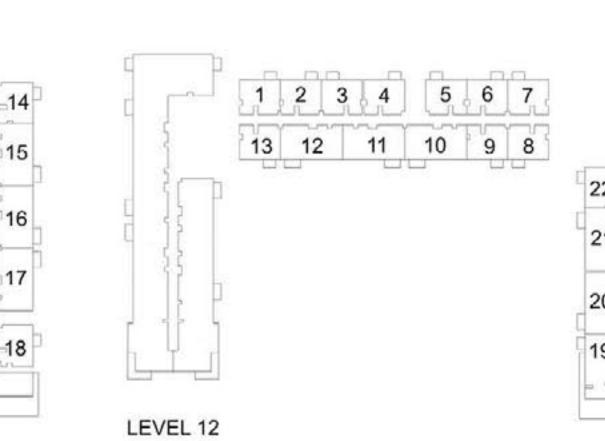










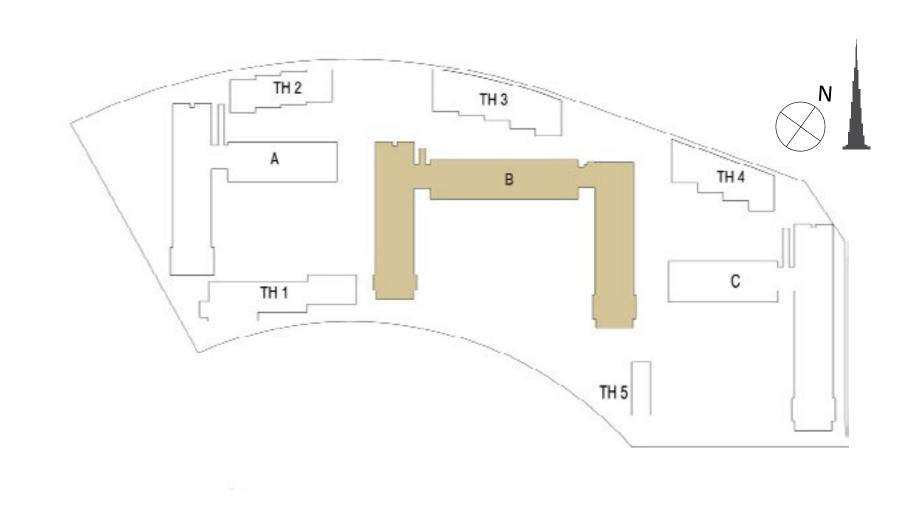




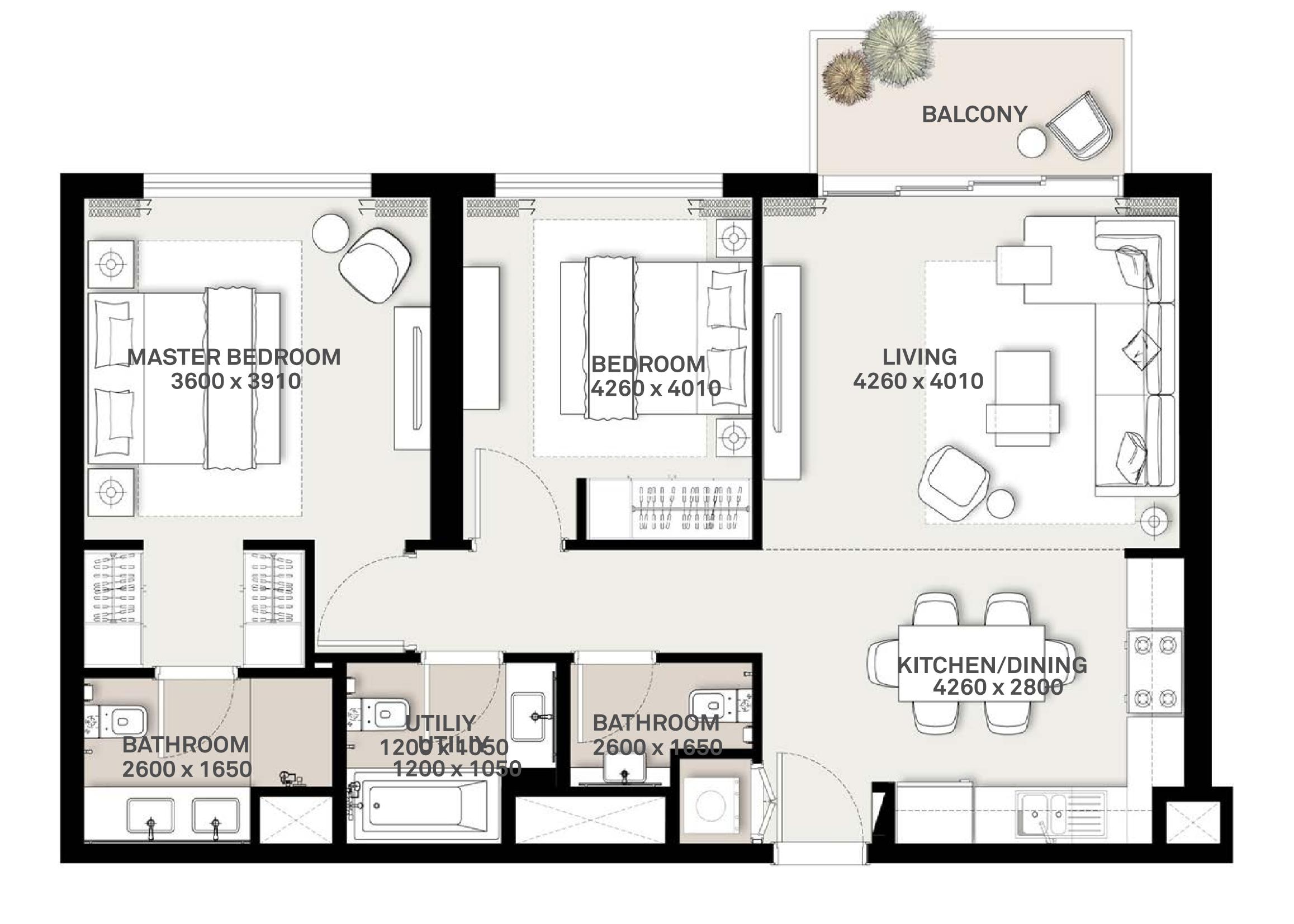



PARK RIDGE TOWER B

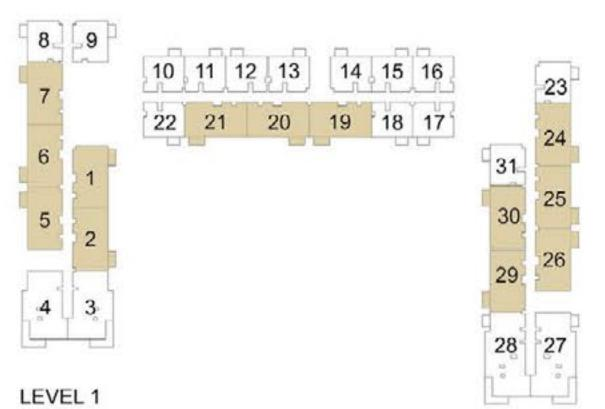
2 BEDROOM APARTMENT 2C - TOWER B

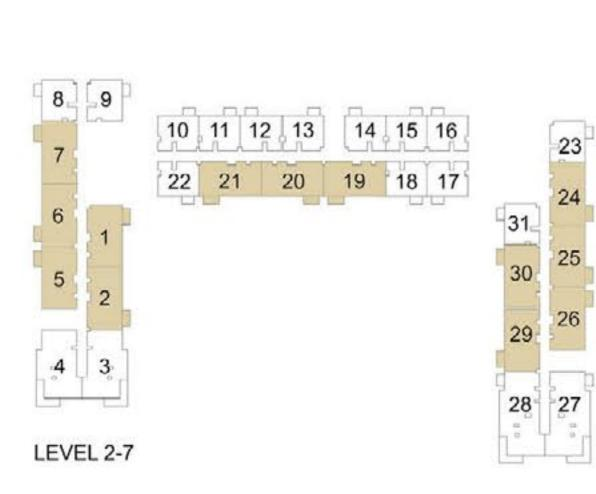


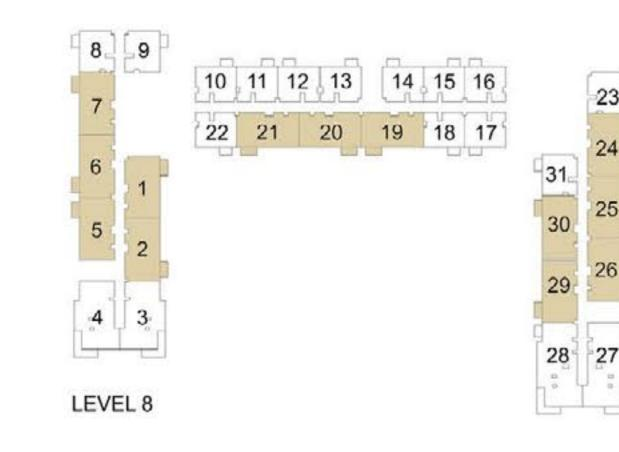
| 15)/51 | LINUT NO | UNIT | AREA | BALCON | NY AREA | TOTA | LAREA |
|-------------|----------|-------|--------|--------|---------|-------|---------|
| LEVEL | UNIT NO | SQM | SQFT. | SQM. | SQFT. | SQM. | SQFT. |
| GROUND | | | TOW | /ER B | | | |
| | 101 | 87.62 | 943.13 | 5.18 | 55.76 | 92.80 | 998.89 |
| | 102 | 88.13 | 948.62 | 5.18 | 55.76 | 93.31 | 1004.38 |
| | 105 | 87.77 | 944.75 | 5.18 | 55.76 | 92.95 | 1000.51 |
| | 106 | 87.74 | 944.43 | 5.18 | 55.76 | 92.92 | 1000.19 |
| | 107 | 87.23 | 938.94 | 5.18 | 55.76 | 92.41 | 994.70 |
| | 119 | 87.44 | 941.20 | 5.18 | 55.76 | 92.62 | 996.96 |
| LEVEL 01 | 120 | 87.32 | 939.90 | 5.18 | 55.76 | 92.50 | 995.66 |
| | 121 | 87.70 | 943.99 | 5.18 | 55.76 | 92.88 | 999.75 |
| | 124 | 87.60 | 942.92 | 5.18 | 55.76 | 92.78 | 998.68 |
| | 125 | 87.35 | 940.23 | 5.18 | 55.76 | 92.53 | 995.99 |
| | 126 | 88.13 | 948.62 | 5.18 | 55.76 | 93.31 | 1004.38 |
| | 129 | 87.22 | 938.83 | 5.18 | 55.76 | 92.40 | 994.59 |
| | 130 | 87.54 | 942.27 | 5.18 | 55.76 | 92.72 | 998.03 |
| | 201 | 87.62 | 943.13 | 5.18 | 55.76 | 92.80 | 998.89 |
| | 202 | 88.13 | 948.62 | 5.18 | 55.76 | 93.31 | 1004.38 |
| | 205 | 87.77 | 944.75 | 5.18 | 55.76 | 92.95 | 1000.51 |
| 1 | 206 | 87.74 | 944.43 | 5.18 | 55.76 | 92.92 | 1000.19 |
| | 207 | 87.23 | 938.94 | 5.18 | 55.76 | 92.41 | 994.70 |
| | 219 | 87.44 | 941.20 | 5.18 | 55.76 | 92.62 | 996.96 |
| LEVEL 02-07 | 220 | 87.32 | 939.90 | 5.18 | 55.76 | 92.50 | 995.66 |
| | 221 | 87.70 | 943.99 | 5.18 | 55.76 | 92.88 | 999.75 |
| | 224 | 87.60 | 942.92 | 5.18 | 55.76 | 92.78 | 998.68 |
| | 225 | 87.35 | 940.23 | 5.18 | 55.76 | 92.53 | 995.99 |
| | 226 | 88.13 | 948.62 | 5.18 | 55.76 | 93.31 | 1004.38 |
| | 229 | 87.22 | 938.83 | 5.18 | 55.76 | 92.40 | 994.59 |
| | 230 | 87.54 | 942.27 | 5.18 | 55.76 | 92.72 | 998.03 |
| | 801 | 87.62 | 943.13 | 5.18 | 55.76 | 92.80 | 998.89 |
| | 802 | 88.13 | 948.62 | 5.18 | 55.76 | 93.31 | 1004.38 |
| İ | 805 | 87.77 | 944.75 | 5.18 | 55.76 | 92.95 | 1000.51 |
| | 806 | 87.74 | 944.43 | 5.18 | 55.76 | 92.92 | 1000.19 |
| | 807 | 87.23 | 938.94 | 5.18 | 55.76 | 92.41 | 994.70 |
| İ | 819 | 87.44 | 941.20 | 5.18 | 55.76 | 92.62 | 996.96 |
| LEVEL 08 | 820 | 87.32 | 939.90 | 5.18 | 55.76 | 92.50 | 995.66 |
| | 821 | 87.70 | 943.99 | 5.18 | 55.76 | 92.88 | 999.75 |
| | 824 | 87.60 | 942.92 | 5.18 | 55.76 | 92.78 | 998.68 |
| | 825 | 87.35 | 940.23 | 5.18 | 55.76 | 92.53 | 995.99 |
| | 826 | 88.13 | 948.62 | 5.18 | 55.76 | 93.31 | 1004.38 |
| | 829 | 87.22 | 938.83 | 5.18 | 55.76 | 92.40 | 994.59 |
| | 830 | 87.54 | 942.27 | 5.18 | 55.76 | 92.72 | 998.03 |

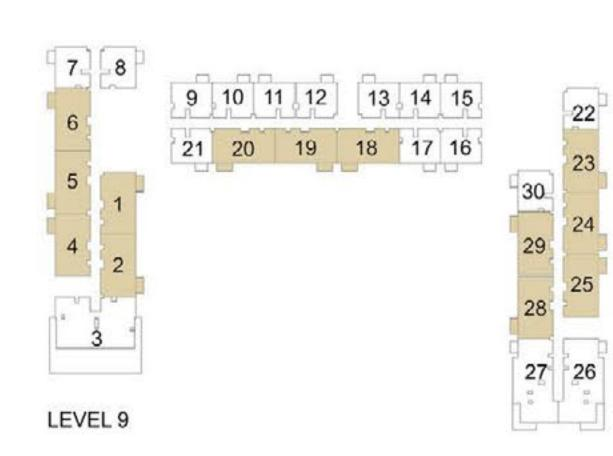


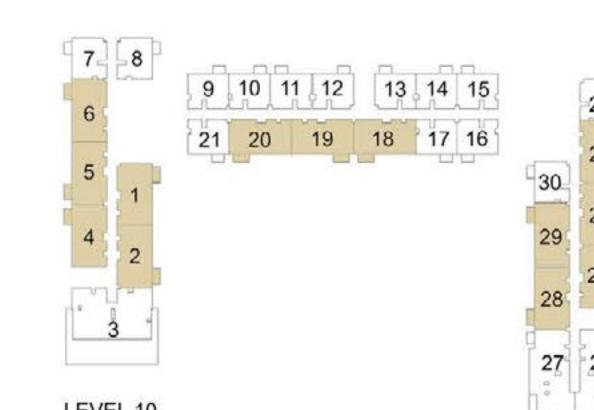


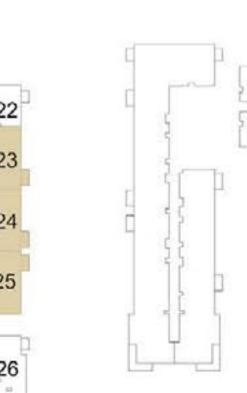




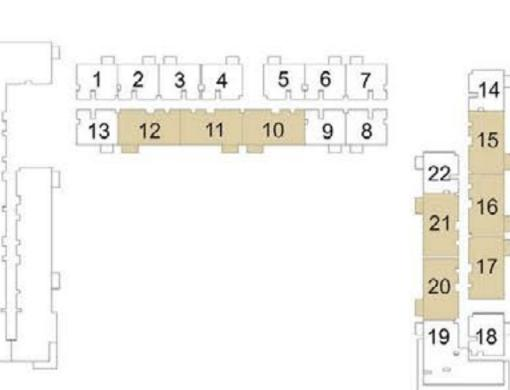


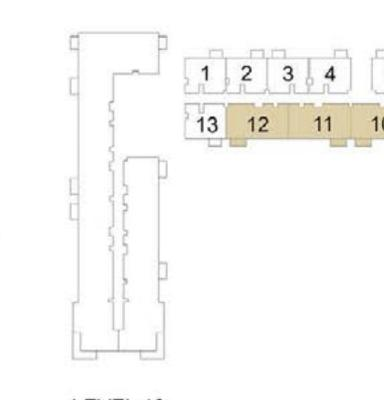


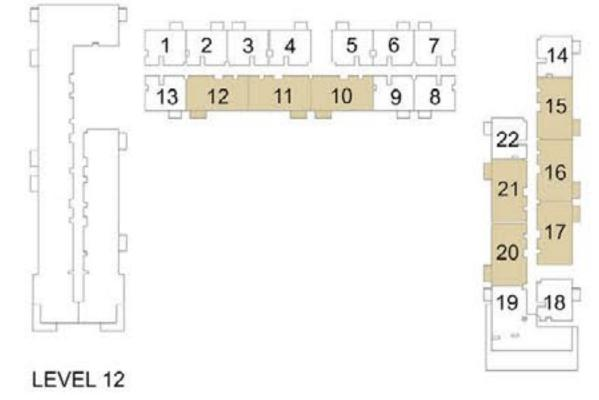


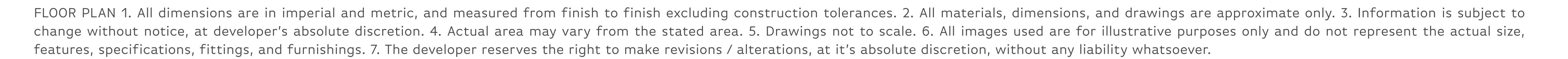


LEVEL 11





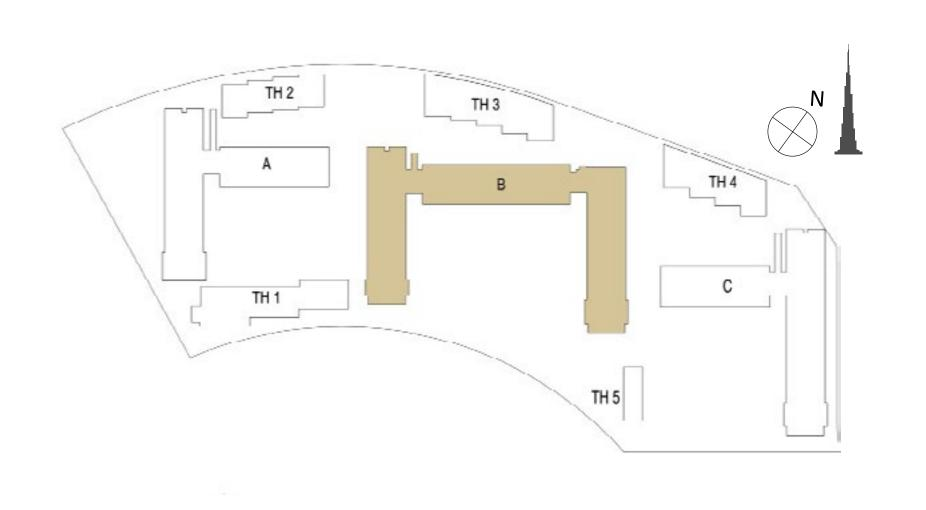




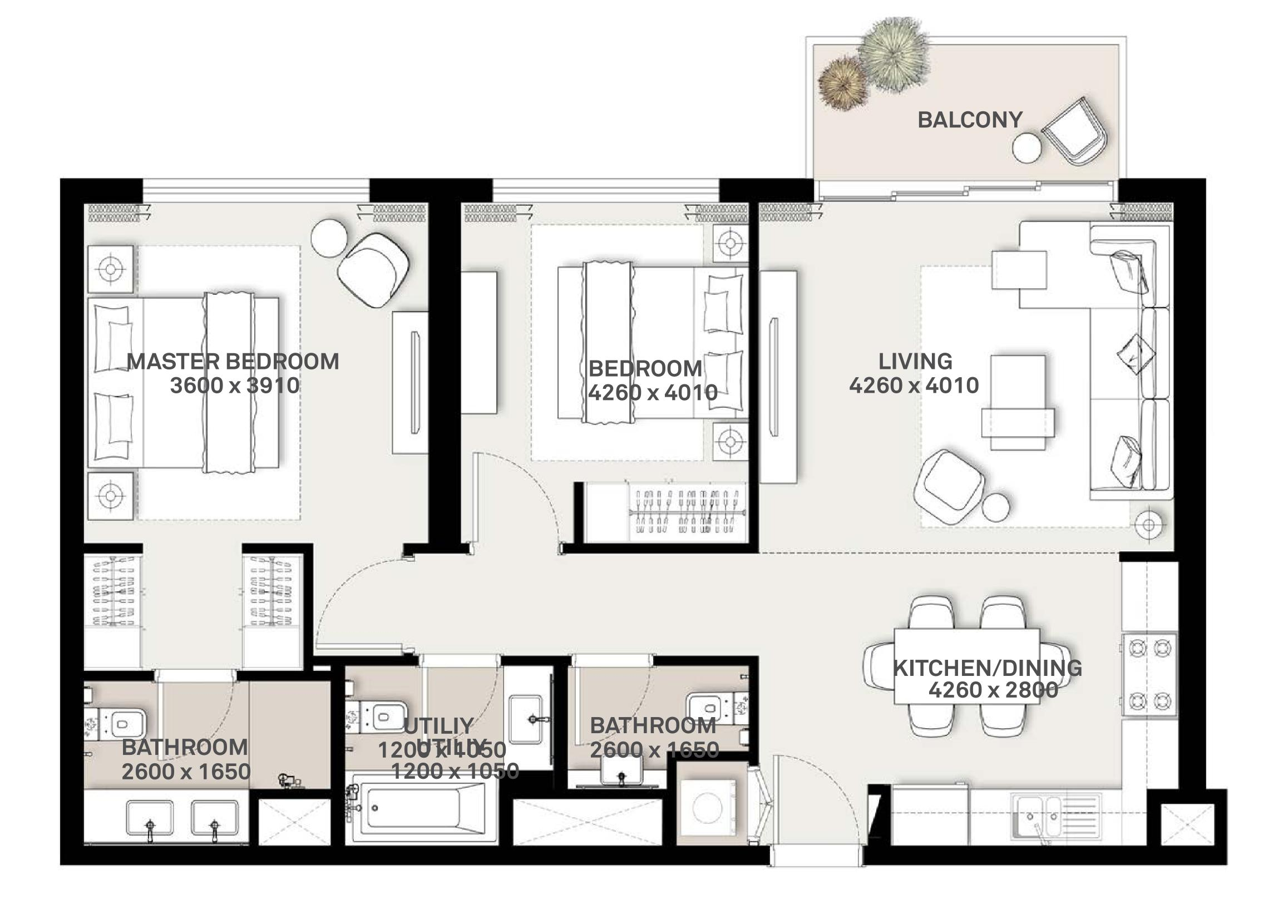


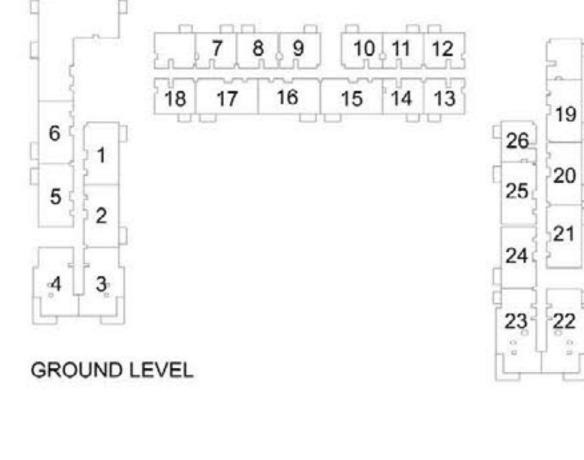
PARK RIDGE TOWER B

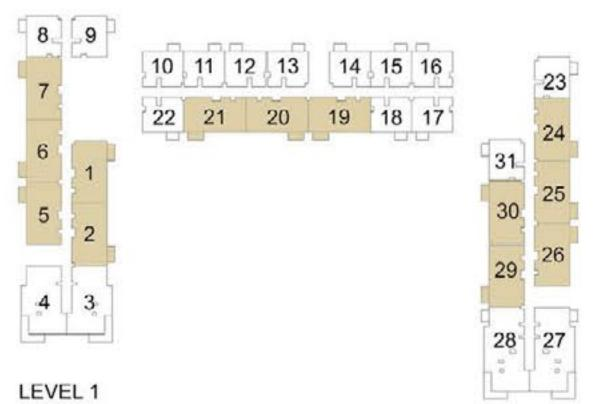
2 BEDROOM APARTMENT 2C - TOWER B

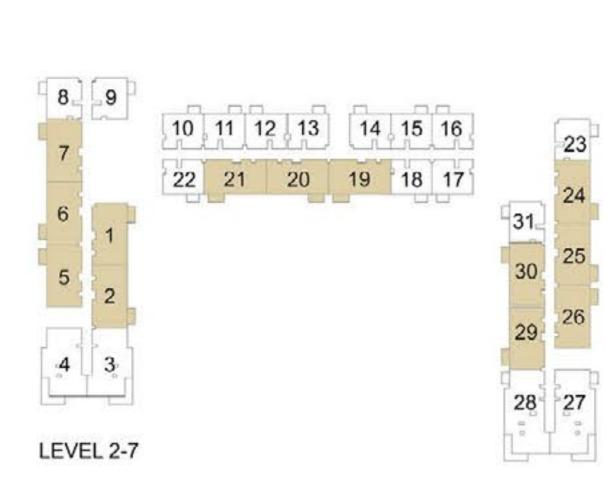


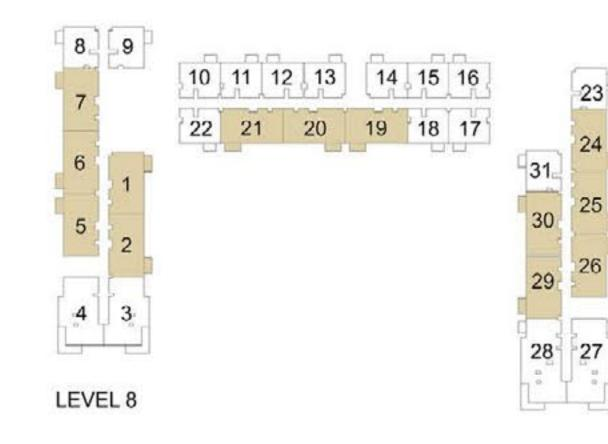
| LEVE! | LINUTAGO | UNIT | AREA | BALCON | NY AREA | TOTAL AREA | | |
|-----------|----------|-------|--------|--------|---------|------------|---------|--|
| LEVEL | UNIT NO | SQM | SQFT. | SQM. | SQFT. | SQM. | SQFT. | |
| | 901 | 87.62 | 943.13 | 5.18 | 55.76 | 92.80 | 998.89 | |
| | 902 | 88.13 | 948.62 | 5.18 | 55.76 | 93.31 | 1004.38 | |
| | 904 | 87.77 | 944.75 | 5.18 | 55.76 | 92.95 | 1000.51 | |
| | 905 | 87.74 | 944.43 | 5.18 | 55.76 | 92.92 | 1000.19 | |
| | 906 | 87.23 | 938.94 | 5.18 | 55.76 | 92.41 | 994.70 | |
| | 918 | 87.44 | 941.20 | 5.18 | 55.76 | 92.62 | 996.96 | |
| LEVEL 09 | 919 | 87.32 | 939.90 | 5.18 | 55.76 | 92.50 | 995.66 | |
| | 920 | 87.70 | 943.99 | 5.18 | 55.76 | 92.88 | 999.75 | |
| | 923 | 87.60 | 942.92 | 5.18 | 55.76 | 92.78 | 998.68 | |
| | 924 | 87.35 | 940.23 | 5.18 | 55.76 | 92.53 | 995.99 | |
| | 925 | 88.13 | 948.62 | 5.18 | 55.76 | 93.31 | 1004.38 | |
| | 928 | 87.22 | 938.83 | 5.18 | 55.76 | 92.40 | 994.59 | |
| | 929 | 87.54 | 942.27 | 5.18 | 55.76 | 92.72 | 998.03 | |
| | 1001 | 87.62 | 943.13 | 5.18 | 55.76 | 92.80 | 998.89 | |
| | 1002 | 88.13 | 948.62 | 5.18 | 55.76 | 93.31 | 1004.38 | |
| | 1004 | 87.77 | 944.75 | 5.18 | 55.76 | 92.95 | 1000.51 | |
| | 1005 | 87.74 | 944.43 | 5.18 | 55.76 | 92.92 | 1000.19 | |
| | 1006 | 87.23 | 938.94 | 5.18 | 55.76 | 92.41 | 994.70 | |
| | 1018 | 87.44 | 941.20 | 5.18 | 55.76 | 92.62 | 996.96 | |
| | 1019 | 87.32 | 939.90 | 5.18 | 55.76 | 92.50 | 995.66 | |
| | 1020 | 87.70 | 943.99 | 5.18 | 55.76 | 92.88 | 999.75 | |
| 15751 40 | 1023 | 87.60 | 942.92 | 5.18 | 55.76 | 92.78 | 998.68 | |
| LEVEL 10 | 1024 | 87.35 | 940.23 | 5.18 | 55.76 | 92.53 | 995.99 | |
| | 1025 | 88.13 | 948.62 | 5.18 | 55.76 | 93.31 | 1004.38 | |
| | 1028 | 87.22 | 938.83 | 5.18 | 55.76 | 92.40 | 994.59 | |
| | 1029 | 87.54 | 942.27 | 5.18 | 55.76 | 92.72 | 998.03 | |
| | 1110 | 87.44 | 941.20 | 5.18 | 55.76 | 92.62 | 996.96 | |
| | 1111 | 87.32 | 939.90 | 5.18 | 55.76 | 92.50 | 995.66 | |
| | 1112 | 87.68 | 943.78 | 5.18 | 55.76 | 92.86 | 999.54 | |
| 151/51 44 | 1115 | 87.60 | 942.92 | 5.18 | 55.76 | 92.78 | 998.68 | |
| LEVEL 11 | 1116 | 87.35 | 940.23 | 5.18 | 55.76 | 92.53 | 995.99 | |
| | 1117 | 88.13 | 948.62 | 5.18 | 55.76 | 93.31 | 1004.38 | |
| | 1120 | 87.23 | 938.94 | 5.18 | 55.76 | 92.41 | 994.70 | |
| | 1121 | 87.54 | 942.27 | 5.18 | 55.76 | 92.72 | 998.03 | |
| | 1210 | 87.44 | 941.20 | 5.18 | 55.76 | 92.62 | 996.96 | |
| | 1211 | 87.32 | 939.90 | 5.18 | 55.76 | 92.50 | 995.66 | |
| | 1212 | 87.68 | 943.78 | 5.18 | 55.76 | 92.86 | 999.54 | |
| LEVEL 40 | 1215 | 87.60 | 942.92 | 5.18 | 55.76 | 92.78 | 998.68 | |
| LEVEL 12 | 1216 | 87.35 | 940.23 | 5.18 | 55.76 | 92.53 | 995.99 | |
| | 1217 | 88.13 | 948.62 | 5.18 | 55.76 | 93.31 | 1004.38 | |
| | 1220 | 87.23 | 938.94 | 5.18 | 55.76 | 92.41 | 994.70 | |
| | 1221 | 87.54 | 942.27 | 5.18 | 55.76 | 92.72 | 998.03 | |

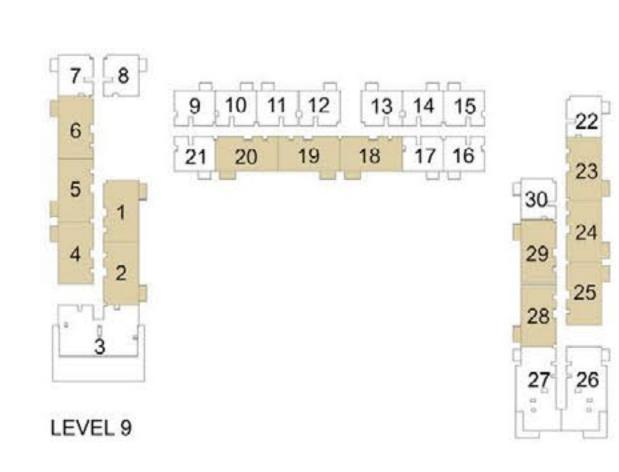


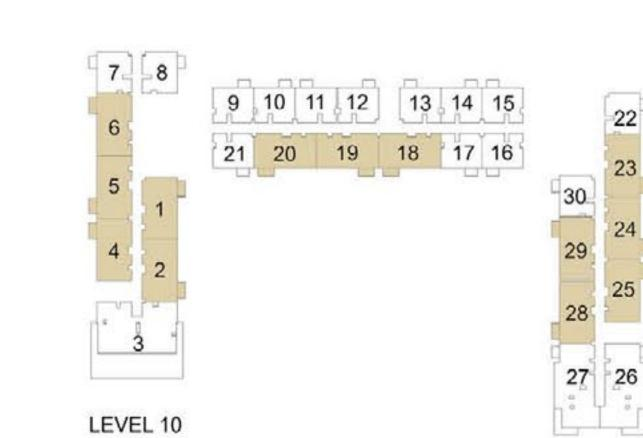


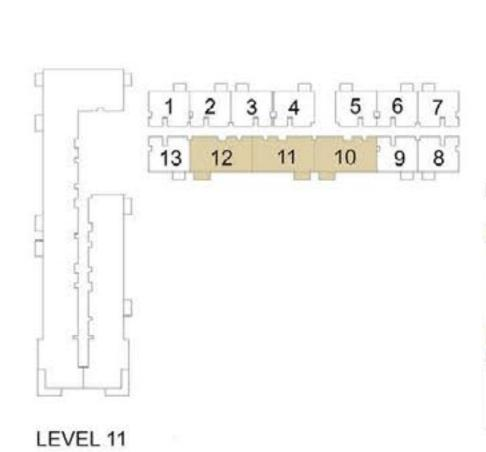


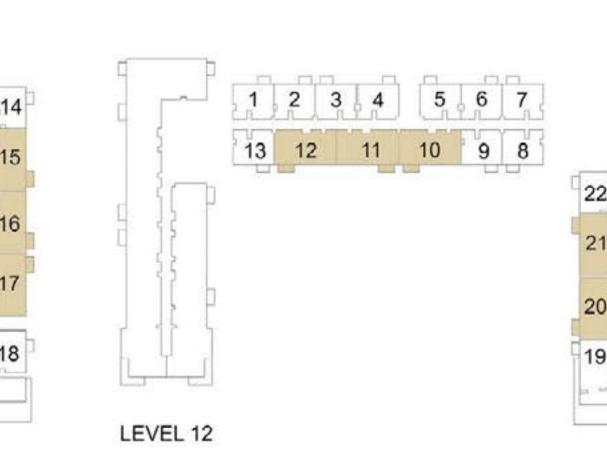












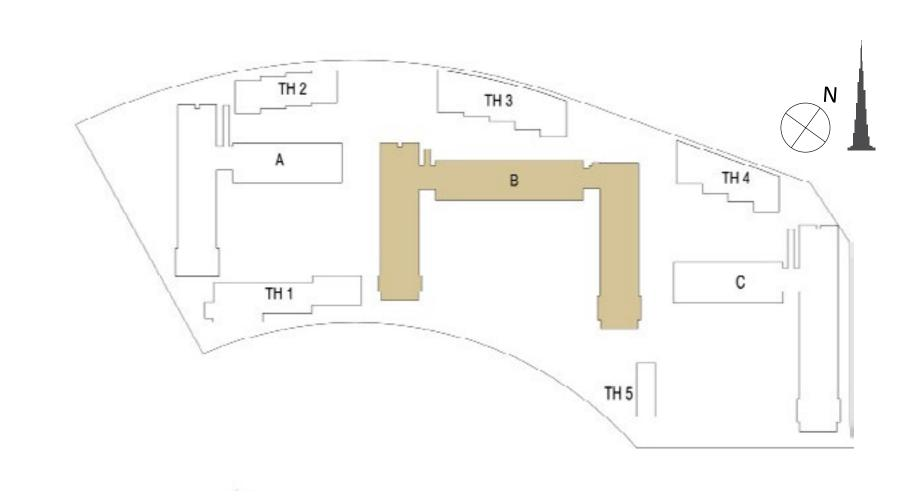


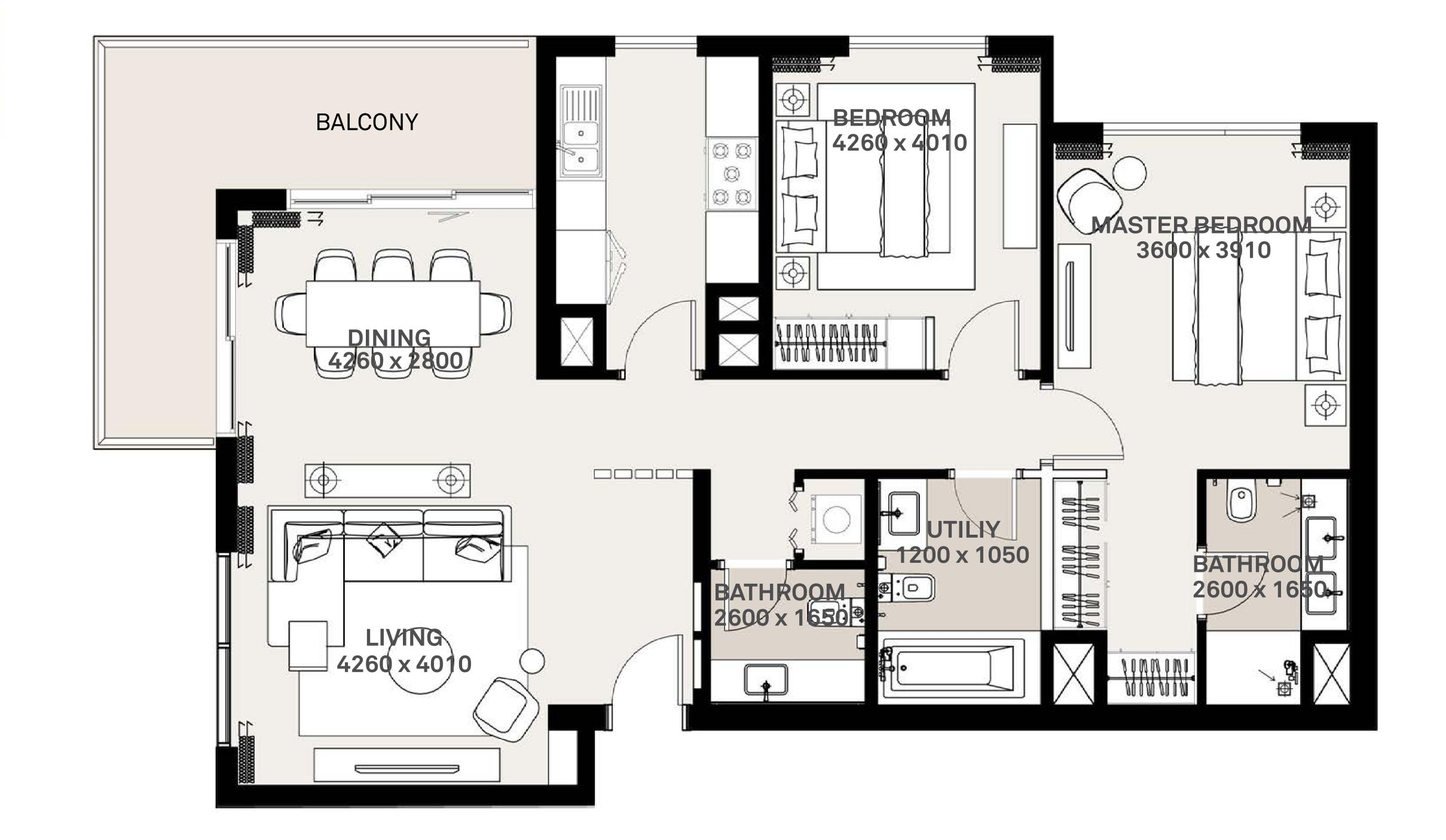


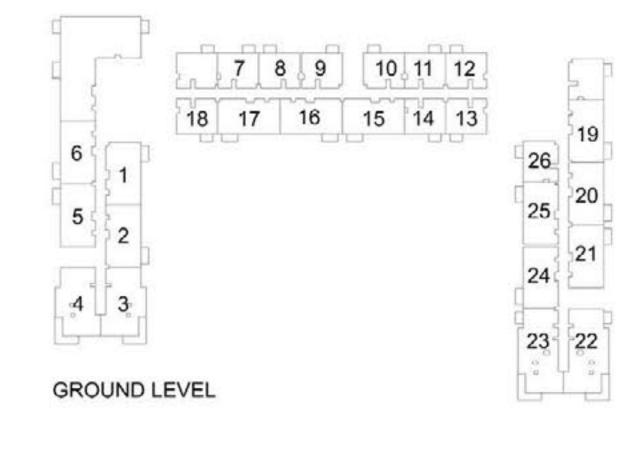
PARK RIDGE TOWER B

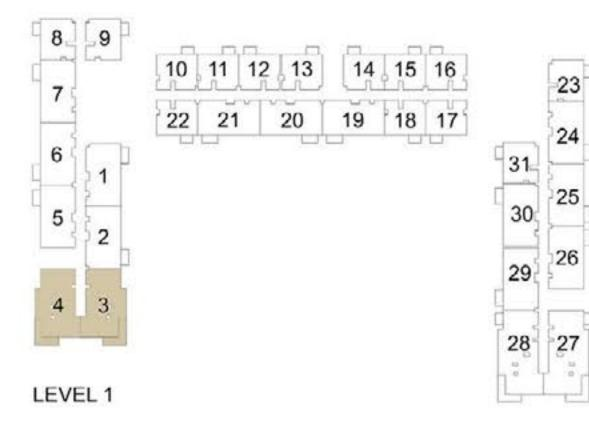
2 BEDROOM APARTMENT 2D - TOWER B

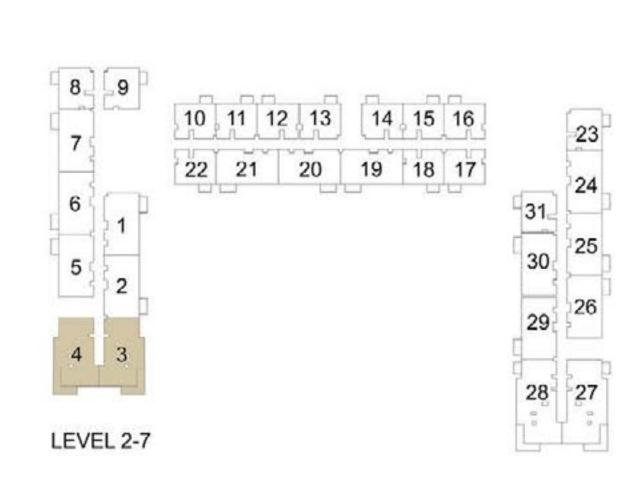
| LEVEL | UNIT NO UNIT | | AREA | BALCON | BALCONY AREA | | . AREA | |
|-------------|--------------|--------|---------|--------|--------------|--------|---------|--|
| LEVEL | ONIT NO | SQM | SQFT. | SQM. | SQFT. | SQM. | SQFT. | |
| GROUND | TOWER B | | | | | | | |
| LEVEL 01 | 103 | 105.93 | 1140.22 | 13.41 | 144.34 | 119.34 | 1284.56 | |
| LEVEL 01 | 104 | 105.19 | 1132.26 | 13.50 | 145.31 | 118.69 | 1277.57 | |
| LEVEL 02 07 | 203 | 105.93 | 1140.22 | 13.41 | 144.34 | 119.34 | 1284.56 | |
| LEVEL 02-07 | 204 | 105.19 | 1132.26 | 13.50 | 145.31 | 118.69 | 1277.57 | |
| LEVEL OR | 803 | 105.93 | 1140.22 | 13.41 | 144.34 | 119.34 | 1284.56 | |
| LEVEL 08 | 804 | 105.19 | 1132.26 | 13.50 | 145.31 | 118.69 | 1277.57 | |

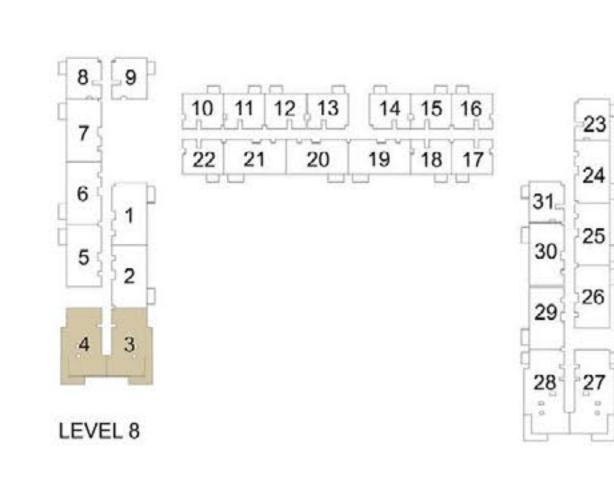


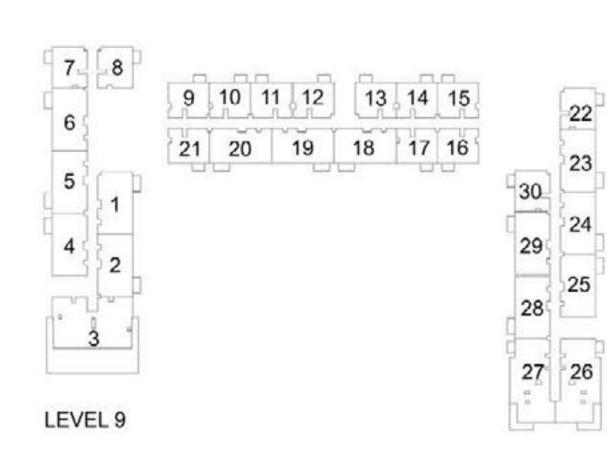


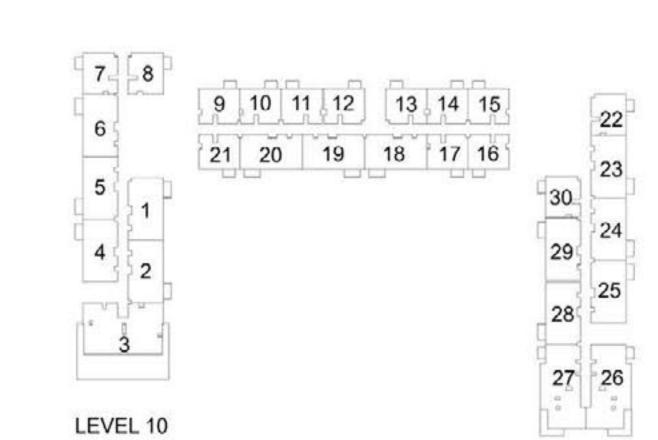


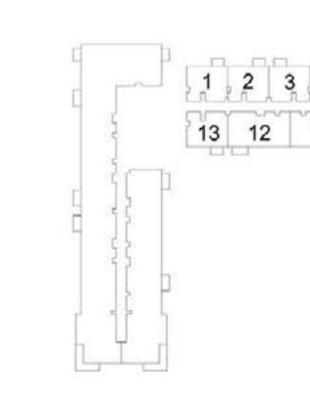




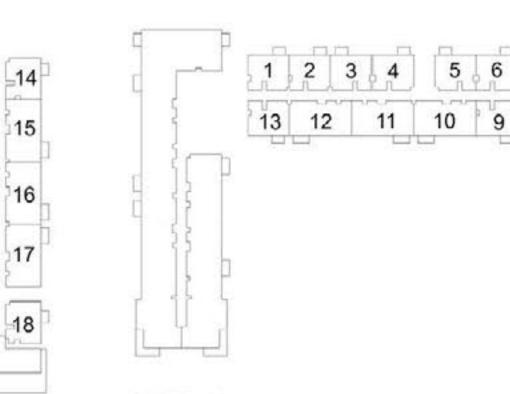


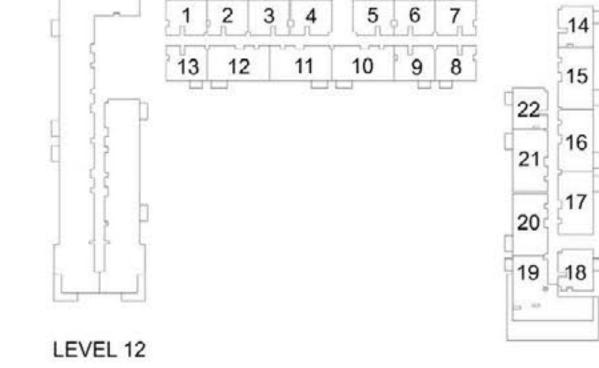


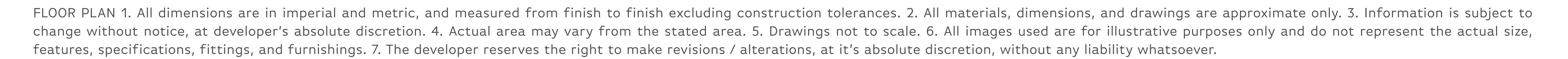




LEVEL 11





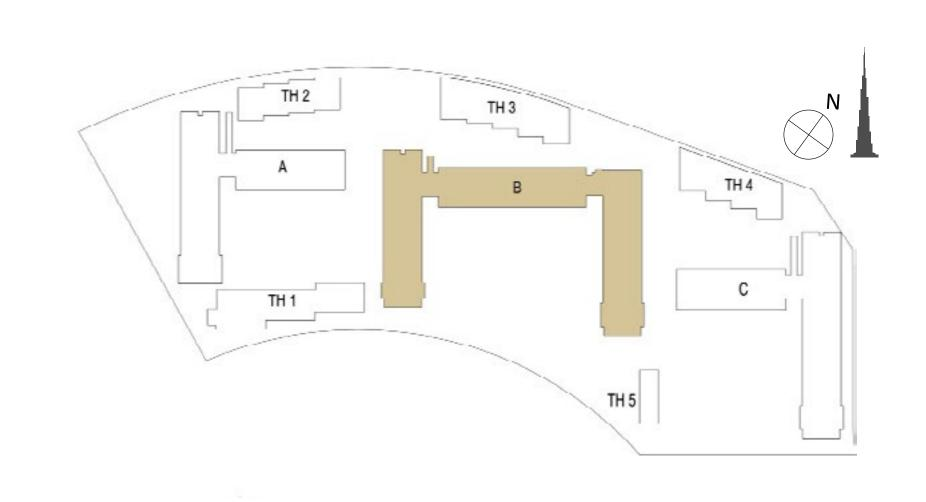


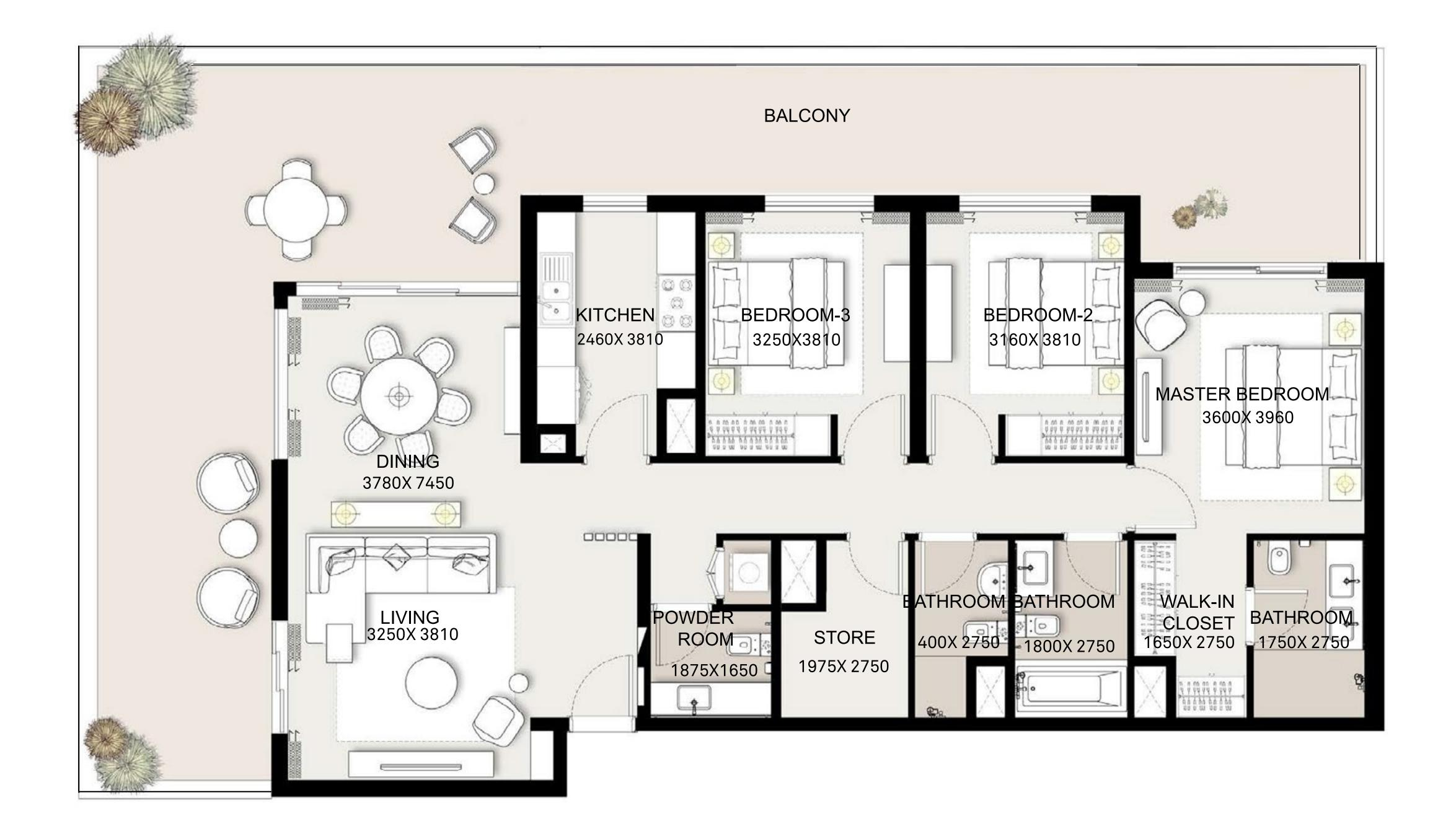


PARK RIDGE TOWER B

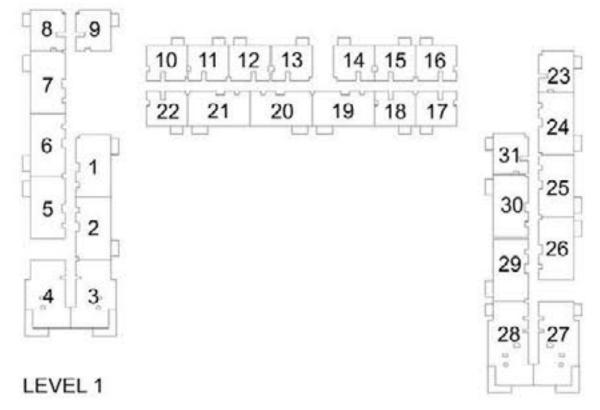
3 BEDROOM APARTMENT 3 A - TOWER B

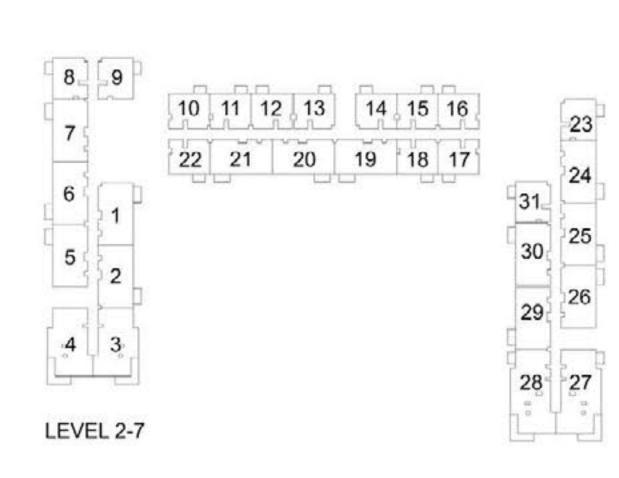
| LEVEL | UNIT NO UNIT AREA | | AREA | BALCO | NY AREA | TOTAL AREA | | | |
|--------|-------------------|--------|---------|-------|---------|------------|---------|--|--|
| | ONIT NO | SQM | SQFT. | SQM. | SQFT. | SQM. | SQFT. | | |
| | TOWER B | | | | | | | | |
| GROUND | G22 | 130.39 | 1403.51 | 73.54 | 791.58 | 203.93 | 2195.09 | | |
| | G23 | 130.79 | 1407.81 | 76.97 | 828.50 | 207.76 | 2236.31 | | |

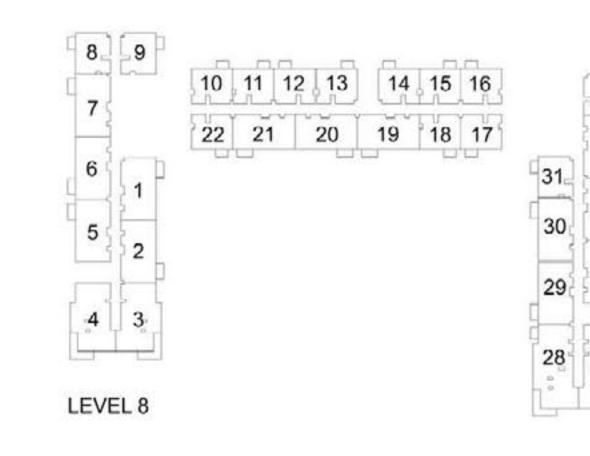


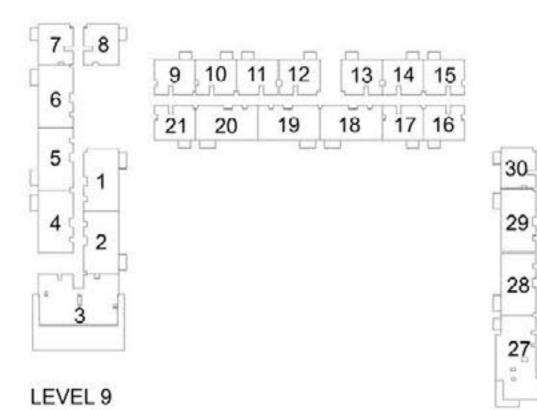





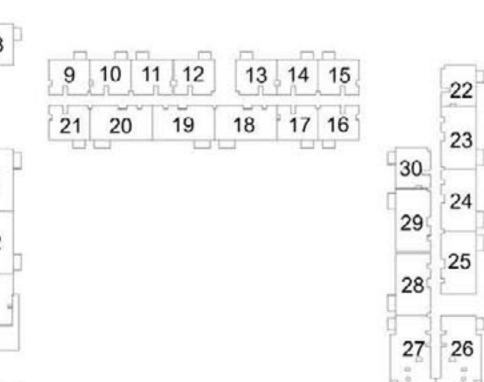


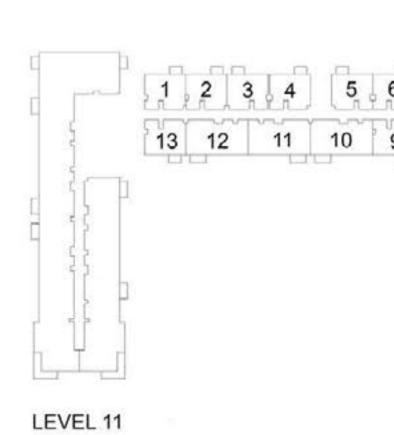


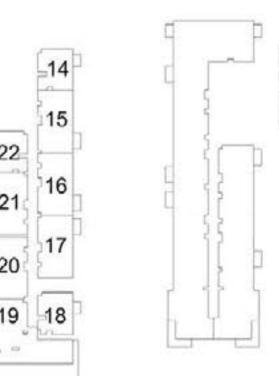


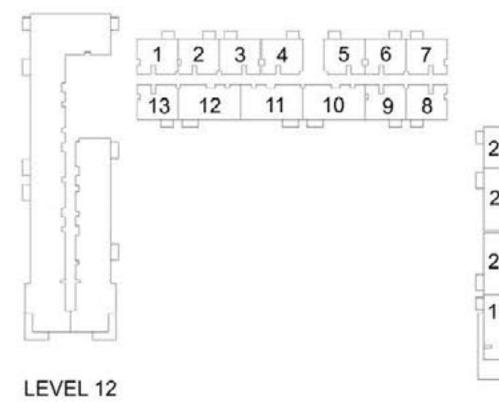


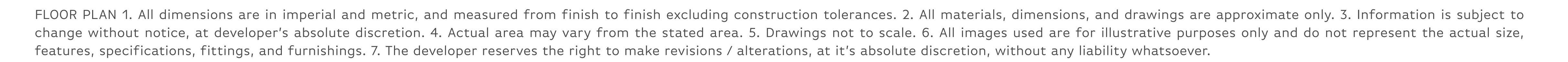










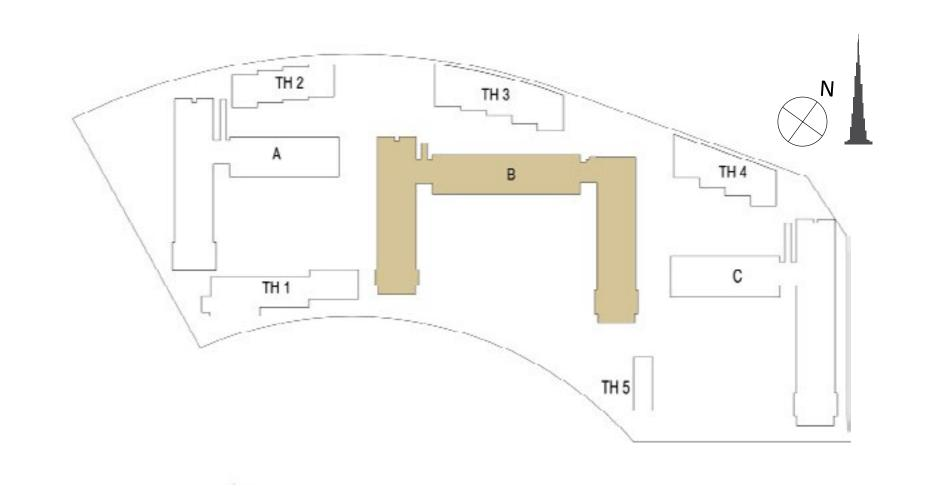


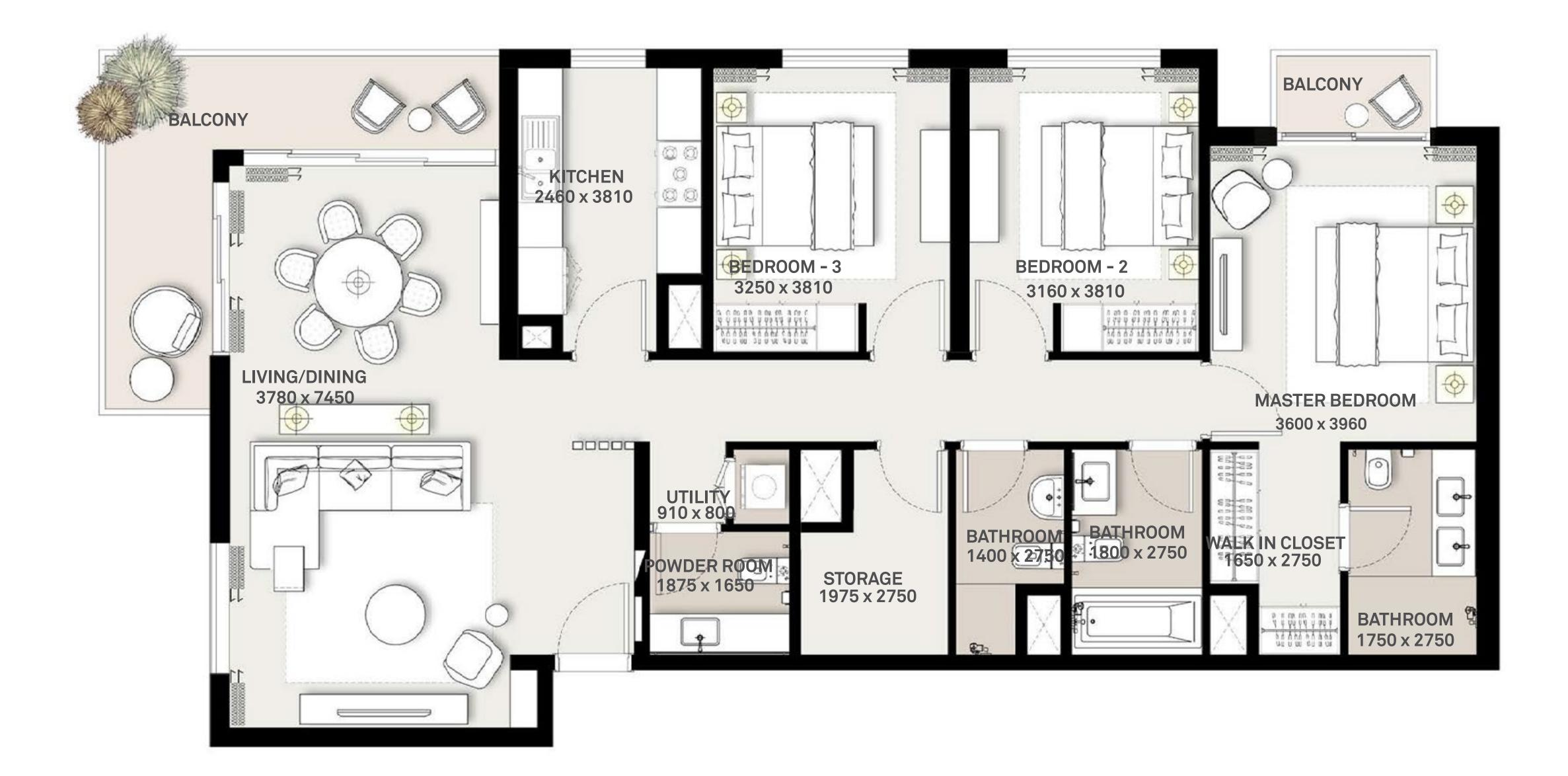


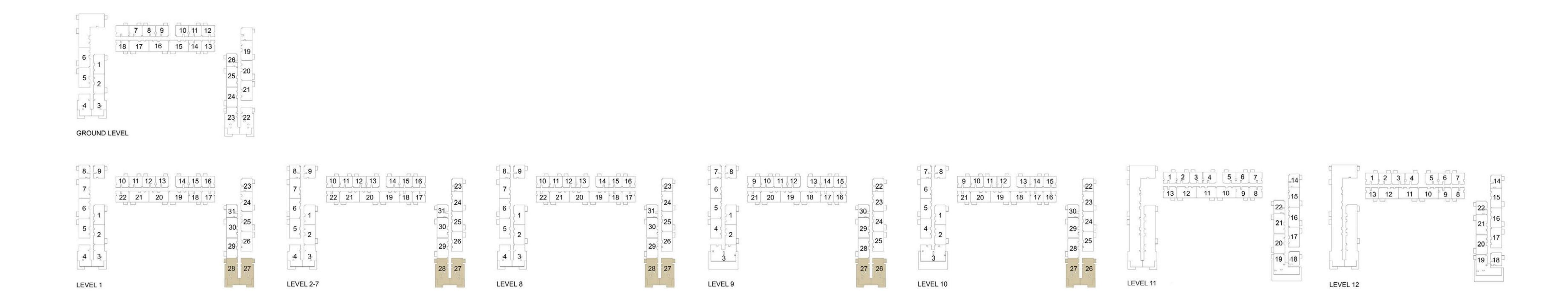
PARK RIDGE TOWER B

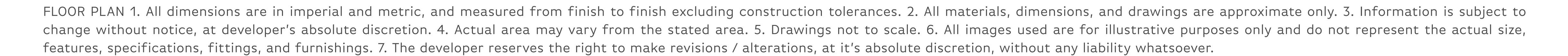
3 BEDROOM APARTMENT 3 B - TOWER B

| | | LIBUT | ADEA | DALCON | IV ADEA | TOTAL AREA | |
|-------------|---------|--------|---------|--------|---------|------------|---------|
| LEVEL | UNIT NO | UNII | AREA | BALCON | IY AREA | IOIAL | AKEA |
| LLVLL | ONIT NO | SQM | SQFT. | SQM. | SQFT. | SQM. | SQFT. |
| | | | TOW | ER B | | | |
| LEVEL 01 | 127 | 130.39 | 1403.51 | 16.72 | 179.97 | 147.11 | 1583.48 |
| LEVEL 01 | 128 | 130.79 | 1407.81 | 16.72 | 179.97 | 147.51 | 1587.78 |
| LEVEL 02 07 | 227 | 130.39 | 1403.51 | 16.72 | 179.97 | 147.11 | 1583.48 |
| LEVEL 02-07 | 228 | 130.79 | 1407.81 | 16.72 | 179.97 | 147.51 | 1587.78 |
| LEVEL 08 | 827 | 130.39 | 1403.51 | 16.72 | 179.97 | 147.11 | 1583.48 |
| LEVEL 00 | 828 | 130.79 | 1407.81 | 16.72 | 179.97 | 147.51 | 1587.78 |
| LEVEL 09 | 926 | 130.39 | 1403.51 | 16.72 | 179.97 | 147.11 | 1583.48 |
| LEVEL 09 | 927 | 130.79 | 1407.81 | 16.72 | 179.97 | 147.51 | 1587.78 |
| LEVEL 10 | 1026 | 130.39 | 1403.51 | 16.72 | 179.97 | 147.11 | 1583.48 |
| LEVEL 10 | 1027 | 130.79 | 1407.81 | 16.72 | 179.97 | 147.51 | 1587.78 |







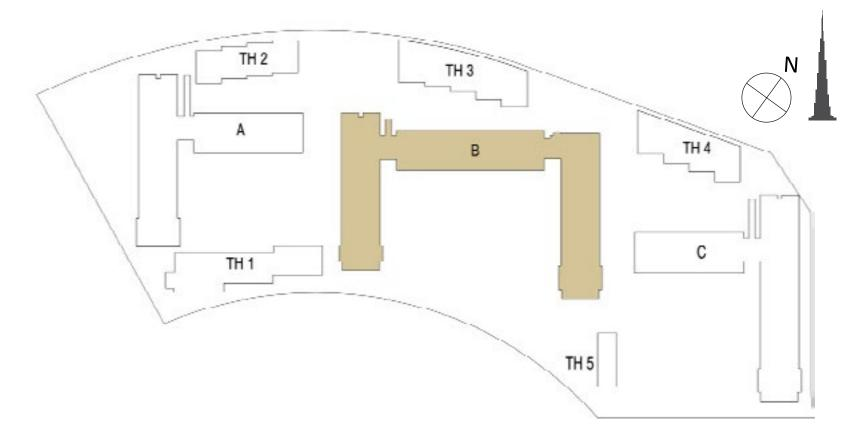


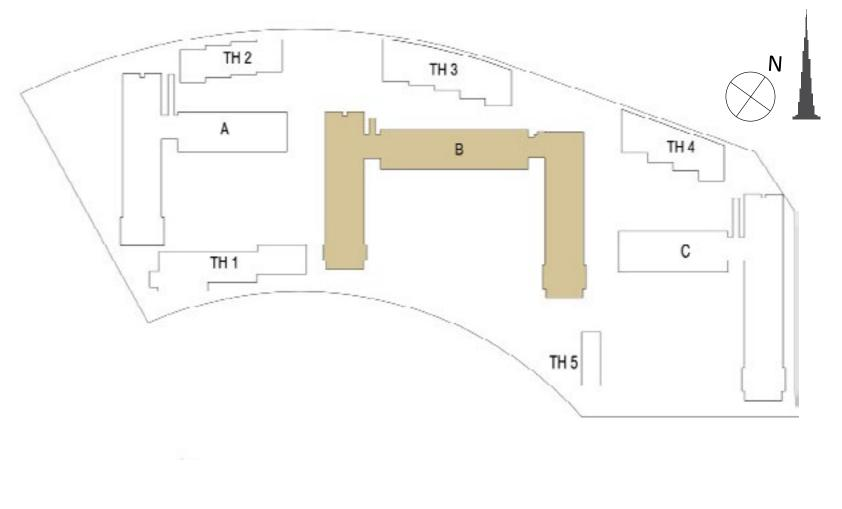


PARK RIDGE TOWER B

3 BEDROOM APARTMENT 3D - TOWER B

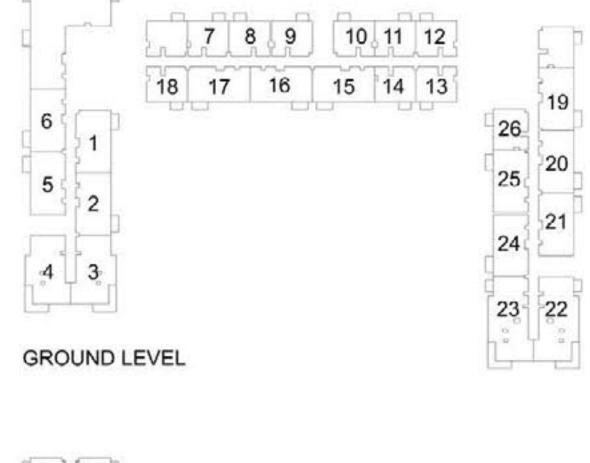
| LEVEL | UNIT NO | UNIT AREA | | BALCONY AREA | | TOTAL AREA | | | |
|----------|---------|-----------|---------|--------------|---------|------------|---------|--|--|
| | | SQM | SQFT. | SQM. | SQFT. | SQM. | SQFT. | | |
| | TOWER B | | | | | | | | |
| LEVEL 11 | 1119 | 140.15 | 1508.56 | 95.38 | 1026.66 | 235.53 | 2535.22 | | |

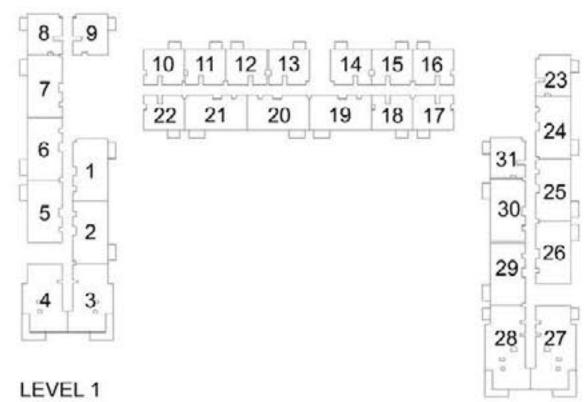


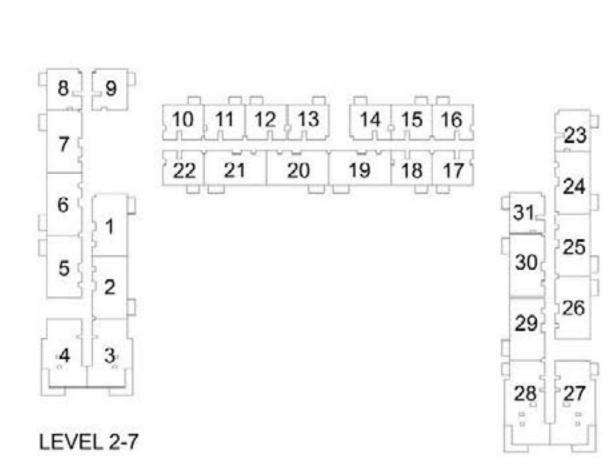


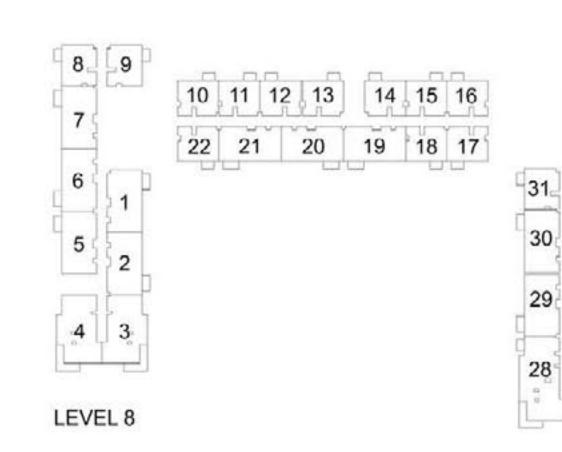


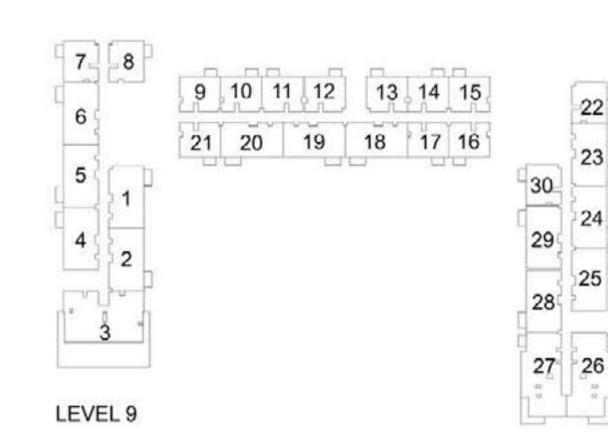
TERRACE

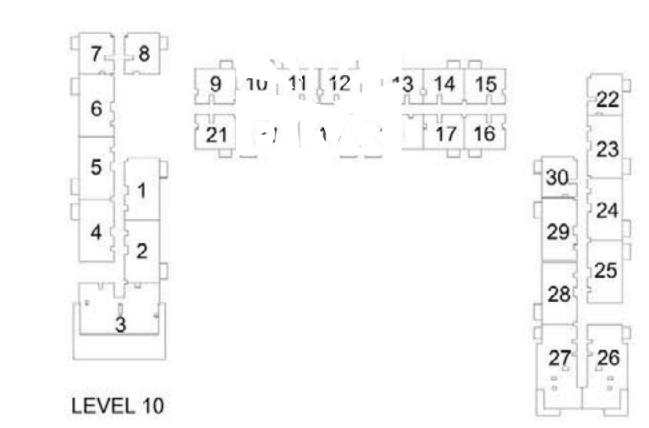


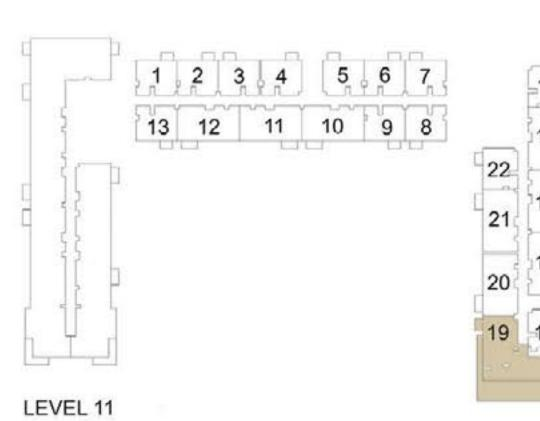


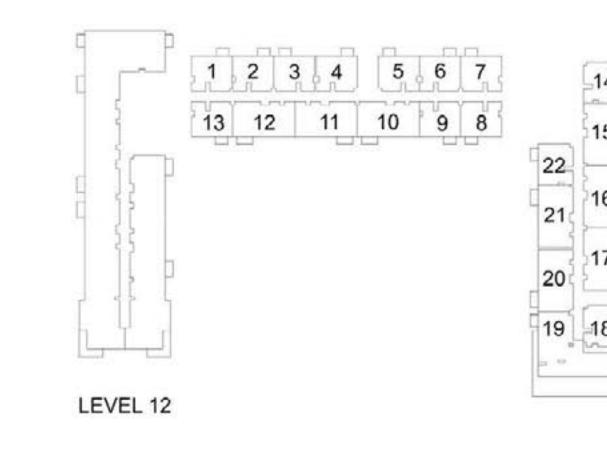


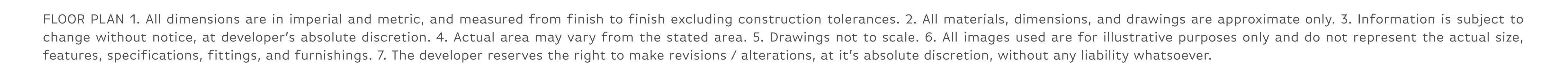














PARK RIDGE TOWER B

3 BEDROOM APARTMENT 3 E - TOWER B

| LEVEL | UNIT NO | UNIT AREA | | BALCONY AREA | | TOTAL AREA | | | |
|----------|---------|-----------|---------|--------------|--------|------------|---------|--|--|
| | | SQM | SQFT. | SQM. | SQFT. | SQM. | SQFT. | | |
| | TOWER B | | | | | | | | |
| LEVEL 12 | 1219 | 139.88 | 1505.66 | 68.38 | 736.04 | 208.26 | 2241.70 | | |

